ProductOriginal Date17/03/2022SpecificationAEC Electronics Company Limited.PN:ACLTCV10.7BW380



AEC Electronics Company Limited PRODUCT SPECIFICATION

Ceramic Filter

AEC PART NUMBER / SPEC. NO:

ACLTCV10.7BW380

CUSTOMER:



This model is ROHS compliance according to the ROHS directive 2002/95/EC

Customer's Name	
Production Name	Ceramic Filter
Frequency	10.7MHz
Model No	ACLTCV10.7BW380
Issue Date	21 st March, 2023

Address: Room 602-603, Java Commercial Centre,

128 Java Road,

North Point, Hong Kong

Homepage: http://www.aeccrystal.com/

Email: sales@aeccrystal.com
Telephone: (852)-2856 0000

Fax (852) 2561 2161

Prepared	Inspection	Approved
Nathan	Andy	Henkie

Product		Original Date	17/03/2022
Specification	AEC Electronics Company Limited.	PN:	ACLTCV10.7BW380

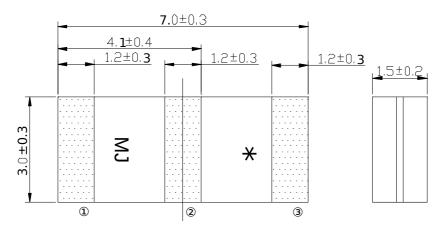
1. SCOPE

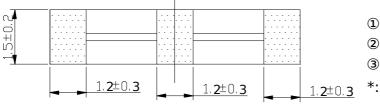
This specification shall cover the characteristics of the ceramic filter with the type **ACLTCV10.7BW380**.

2. PART NO. ACLTCV10.7BW380

3. OUTLINE DIMENSIONS AND MARK

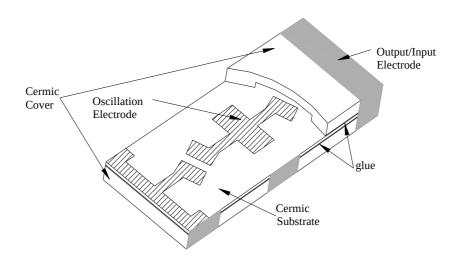
- 3.1 Appearance: No visible damage and dirt.
- 3.2 Construction: SMD ceramic packaging.
- 3.3 The products conform to the RoHS directive and national environment protection law.
- 3.4 Dimensions and mark





- 1:Input
- 2:Ground
- 3:output
- *:EIAJ monthly code

Product Original Date 17/03/2022



4 ELECTRICAL SPECIFICATIONS

4.1 RATING

Items	Content
Withstanding Voltage (V)	50 (DC, 1min)
Insulation Resistance Ri, (M Ω) min.	100 (10V, 1min)
Operating Temperature Range (°C)	-20 ~ +80
Storage Temperature Range (°C)	-40 ~ +85

4.2 ELECTRICAL SPECIFICATIONS

Items	Content	
Center Frequency fn (MHz)	10.700±0.030	
3dB Bandwidth(kHz)	150 ± 40	
20dB Bandwidth(kHz) max	380	
Insertion Loss (dB) max	5.5 ± 2.0	
Ripple (dB) max	1.0 (within 3dB Bandwidth)	
Spurious Attenuation (dB) min	35 (9MHz-12MHz)	
Input/Output Impedance(Ω)	330	
Temp. Characteristic	±0.5% (−20°C to 80°C)	

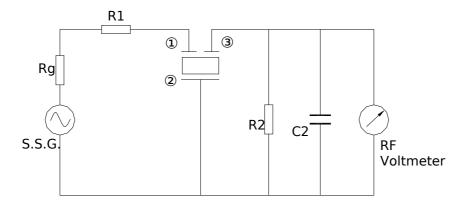
Product		Original Date	17/03/2022
Specification	AEC Electronics Company Limited.	PN:	ACLTCV10.7BW380

5. TEST

5.1 Test Conditions

Parts shall be tested under the condition (Temp.: 20 ± 15 °C, Humidity : $65\pm20\%$ R.H.) unless the standard condition(Temp.: 25 ± 2 °C, Humidity : $65\pm5\%$ R.H.) is regulated to measure.

5.2 Test Circuit



 $\begin{array}{ll} R1+Rg=R2=330\Omega\pm5\%, Rg=50\Omega & :Input \\ C2=10 \ PF \ (Including \ stray \ capacitance \\ and \ capacitance \ of \ RF \ Voltmeter) & :Output \\ S.S.G:Output \ Voltmeter & :Output \end{array}$

Product		Original Date	17/03/2022
Specification	AEC Electronics Company Limited.	PN:	ACLTCV10.7BW380

6. ENVIRONMENTAL TEST

No.	Item	Conditio	Performance Requirement	
6.1	Humidity	Subject the filter at 40±2°C and 90%-95% R.H. for 96h, Filter shall be measured after being placed in natural conditions for 1h.		It shall fulfill Table 1.
6.2	High Temperature Exposure	Subject the filter to 85±2°C for 96h, Filter shall be measured after being placed in natural conditions for 1h.		It shall fulfill Table 1.
6.3	Low Temperature Exposure	Subject the filter to -40± be measured after being conditions for 1h.		It shall fulfill Table 1.
6.4	Temperature Cycling	After temperature cycling of blow table was performed 5 times, Filter shall be measured after being placed in natural conditions for 1h. Temperature -20±3°C 30±3 min 80±3°C 30±3 min		It shall fulfill Table 1.
6.5	Vibration	Subject the filter to vibration for 2h.Each in x y and z axis with the amplitude of 1.5mm, The frequency shall be varied uniformly between the limits of 10Hz-55Hz-10Hz and then filter shall be measured.		It shall fulfill Table 1.
6.6	Mechanical Shock	Filter shall be measured after 3 times random dropping from the height of 1m on wooden plate.		No visible damage and it shall fulfill Table 1.
6.7	Soldering Test	Passed through the re-flow oven under the following condition and left at room temperature for 24h before measurement.		It shall fulfill Table 1.

(to be continued)

Product		Original Date	17/03/2022
Specification	AEC Electronics Company Limited.	PN:	ACLTCV10.7BW380

6. ENVIRONMENTAL TEST

No.	Item	Condition of Test	Performance Requirements
6.8	Solderability	Dipped in 235°C±5°C solder bath for 3s±0.5s with rosin flux (25wt% ethanol solution.)	The terminals shall be at least 95% covered by solder.
6.9	Board Bend	Mount on a glass-epoxy board(width =50mm, thickness=1.6mm),then bend it to 1mm displacement(velocity= 1mm/s) and Press Head Support bar D.U.T D.U.	

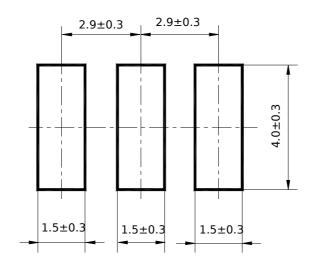
Table 1

Item	Characteristics after test	
Center Frequency Drift (kHz) max	±30	
Insertion Loss Drift (dB) max	1 2	
3dB Bandwidth Drift (kHz) max	±25	
20dB Bandwidth Drift (kHz) max ±60		
Note: The limits in the above table are referenced to the initial measurements.		

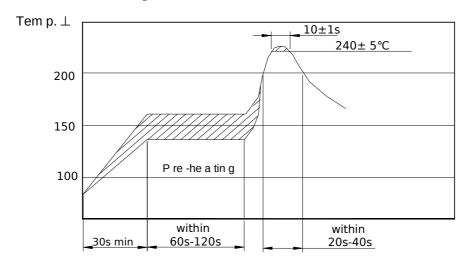
Product		Original Date	17/03/2022
Specification	AEC Electronics Company Limited.	PN:	ACLTCV10.7BW380

7 RECOMMENDED LAND PATTERN AND REFLOW SOLDERING STANDARD CONDITIONS

7.1 Recommended land pattern



7.2 Recommended reflow soldering standard condition

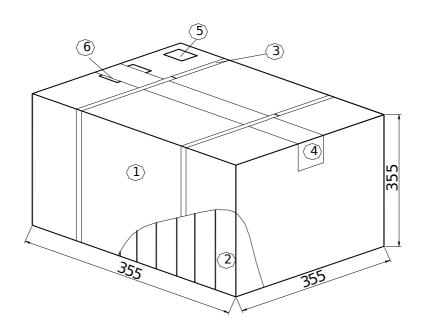


Product		Original Date	17/03/2022
Specification	AEC Electronics Company Limited.	PN:	ACLTCV10.7BW380

8. PACKAGE

8.1 On paper pack, the following requirements are requested.

8.1.1 Dimensions and Mark



NO.	Name	Quantity
	Package	1
	Inner Box	10
	Belt	2.9 m
	Adhesive tape	1.2 m
	Label	1
	Certificate of approval	1

Product		Original Date	17/03/2022
Specification	AEC Electronics Company Limited.	PN:	ACLTCV10.7BW380

8.1.2 Section of package

Package is made of corrugated paper with thickness of 0.8cm.Package has 10 inner boxes, each box has 1 reels (each reel for plastic bag).

8.1.3 Quantity of package

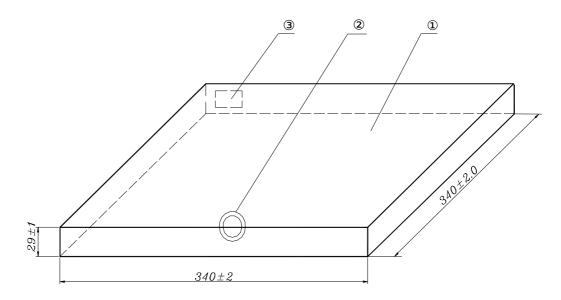
Per plastic reel 4000 pieces of piezoelectric ceramic part

Per inner box 1 reel

Per package 10 inner boxes

(40000 pieces of piezoelectric ceramic part)

8.1.4 Inner Box Dimensions

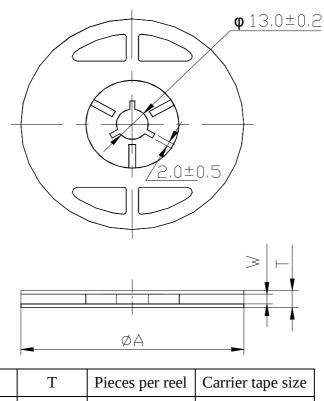


NO.	Name	Quantity
	Inner Box	1
	QC Label	1
	Label	1

Product		Original Date	17/03/2022
Specification	AEC Electronics Company Limited.	PN:	ACLTCV10.7BW380

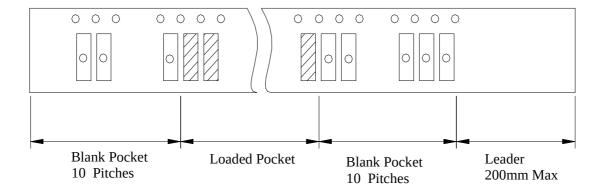
8.2 On reel pack, the following requirements are requested.

8.2.1 Reel



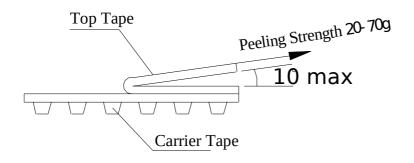
φ A W T Pieces per reel Carrier tape size 330±3 16.4min 22.4max 4000typ. 16

8.2.3 Packing Method Sketch Map



Product		Original Date	17/03/2022
Specification	AEC Electronics Company Limited.	PN:	ACLTCV10.7BW380

8.2.4Test Condition Of Peeling Strength



2021/2023/2025/2027		2022/2024/2026/2028	
MONTH	CODE	MONTH	CODE
JAN	A	JAN	N
FEB	В	FEB	P
MAR	С	MAR	Q
APR	D	APR	R
MAY	E	MAY	S
JUN	F	JUN	T
JUL	G	JUL	U
AUG	Н	AUG	V
SEP	J	SEP	W
OCT	K	OCT	X
NOV	L	NOV	Y
DEC	M	DEC	Z

Product		Original Date	17/03/2022
Specification	AEC Electronics Company Limited.	PN:	ACLTCV10.7BW380

10 OTHER

- 10.1 Caution
- 10.1.1 Don't apply excess mechanical stress to the component and terminals at soldering. Do not use this product with bend.
- 10.1.2 Do not clean or wash the component for it is not hermetically sealed.
- 10.1.3 Do not use strong acidity flux, more than 0.2wt% chlorine content, in flow soldering.
- 10.1.4 Don't be close to fire.
- 10.1.5 This specification mentions the quality of the component as a single unit. Please insure the component is thoroughly evaluated in your application circuit
- 10.1.6 Expire date (Shelf life) of the products is 12 months after delivery under the conditions of a sealed and an unopened package. Please use the products within 12 months after delivery. If you store the products for a long time (more than 12 months), use carefully because the products may be degraded in the solder-ability or rusty. Please confirm solder-ability and characteristics for the products regularly.
- 10.1.7 Exposure components under soldering condition that is exceeding our recommendation will increase the failure dangerous.
- 10.1.8 Please contact us before using the product as automobile electronic component.
- 10.2 Notice
- 10.2.1 Please return one of these specifications after your signature of acceptance.
- 10.2.2 When something gets doubtful with this specifications, we shall jointly work to get an agreement.