



















# Features

- · Constant voltage PWM style output with frequency up to 4KHz compliant IEEE1789-2015 no risk
- · Bluetooth Mesh Dimming Function
- · Plastic housing with class II design
- · Built-in active PFC function
- · Class 2 power unit
- Fully encapsulated with IP67 level
- Typical lifetime>50000 hours and 5 years warranty

## Applications

- LED strip lighting
- · Indoor LED lighting
- LED decorative lighting
- · LED architecture lighting
- Type "HL" for use in Class I, Division 2 hazardous (Classified) location.
- Intelligent lighting control

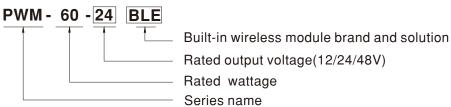
### GTIN CODE

MW Search: https://www.meanwell.com/serviceGTIN.aspx

## Description

PWM-60 IoT series is a bluetooth ready 60W LED AC/DC LED driver featuring the constant voltage mode with PWM style output, which is able to maintain the brightness homogeneity when driving all kinds of LED strips and constant voltage LED bulbs. PWM-60 IoT operates from 90 ~305VAC and offers models with different rated voltage ranging between 12V and 48V. Thanks to the high efficiency up to 90%, with the fanless design, the entire series is able to operate for -20° ~ +85° case temperature under free air convection. The entire series is rated with IP67 ingress protection level and is suitable to work for dry, damp or wet locations. PWM-60 IoT is designed with dimming function that varies the duty cycle of the output, providing great flexibility for LED strips applications.

## Model Encoding



### IoT wireless Module brand and solution

Brand	Solution	Wireless standard	Note
Casambi	BLE	Bluetooth low energy mesh 2.4GHz protocol	By request
Tuya	TY1	Bluetooth low energy mesh 2.4GHz protocol	By request
Silvair	SVA	Bluetooth low energy mesh 2.4GHz protocol	By request

## 60W Wireless Lighting Constant Voltage LED Driver Solution

#### **SPECIFICATION**

MODEL		PWM-60-12 □	PWM-60-24□	PWM-60-48 □		
	DC VOLTAGE	12V	24V	48V		
	RATED CURRENT	5A	2.5A	1.25A		
	RATED POWER	60W	60W	60W		
OUTPUT	PWM FREQUENCY (Typ.)	up to 4kHz				
	SETUP, RISE TIME Note.2	·				
	HOLD UP TIME (Typ.)	16ms/115VAC or 230VAC				
	VOLTAGE RANGE Note.3	90 ~ 305VAC 127 ~ 431VDC (Please refer to "STATIC CHARACTERISTIC" section)				
	FREQUENCY RANGE	47 ~ 63Hz				
	POWER FACTOR (Typ.)	PF>0.97/115VAC, PF>0.95/230VAC, PF>0.92/277VAC @ full load (Please refer to "POWER FACTOR (PF) CHARACTERISTIC" section)				
	TOTAL HARMONIC DISTORTION	THD< 20%(@load≧60%/115VAC, 230VAC; @load≧75%/277VAC) (Please refer to "TOTAL HARMONIC DISTORTION" section)				
INPUT	EFFICIENCY (Typ.)	86%	89%	90%		
• •	AC CURRENT (Typ.)	0.8A / 115VAC	0.32A / 277VAC			
_	INRUSH CURRENT (Typ.)	COLD START 50A(twidth=270µs measured at 50% lpeak) at 230VAC; Per NEMA 410				
	MAX. NO. of PSUs on 16A CIRCUIT BREAKER	9 units (circuit breaker of type B) / 16 units (circuit breaker of type C) at 230VAC				
	LEAKAGE CURRENT	<0.25mA/277VAC				
	NO LOAD POWER CONSUMPTION	<1W				
PROTECTION	OVERLOAD	AD  108 ~ 130% rated output power  Hiccup mode, recovers automatically after fault condition is removed				
	OVER VOLTAGE	15 ~ 17V	28 ~ 34V	54 ~ 60V		
		Shut down o/p voltage, re-power on to	recover	100		
	OVER TEMPERATURE					
ENVIRONMENT	WORKING TEMP.	Tcase=-20 ~ +85°C (Please refer to "OUTPUT LOAD vs TEMPERATURE" section)				
	MAX. CASE TEMP.	Tcase=+85°C				
	WORKING HUMIDITY	20 ~ 95% RH non-condensing				
	STORAGE TEMP., HUMIDITY					
	TEMP. COEFFICIENT	±0.03%/°C (0~50°C)				
	VIBRATION	10 ~ 500Hz, 5G 12min./1cycle, period for 72min. each along X, Y, Z axes				
	WIRELESS PROTOCOL	Bluetooth low energy 2.4GHz protocol				
FUNCTION	DIMMING RANGE	0 ~ 100% Minimum dimming level:1%, dim to off				
	WIRELESS DISTANCE	Up to 20m				
	DIMMING Note.10	Please refer to "DIMMING OPERATION"	" section			
SAFETY & EMC	SAFETY STANDARDS Note.5	UL8750( type "HL" ), UL879( for 12V,24V Blank Type only), CSA C22.2 No. 250.13-12; ENEC BS EN/EN61347-1, BS EN/EN61347-2-13 independent,BS EN/EN62384, IP67,BIS IS15885(for 12,24,48 Blank Type only), EAC TP TC 004, GB19510.1,GB19510.14 approved; Design refer to BS EN/EN60335-1				
	WITHSTAND VOLTAGE	I/P-O/P:3.75KVAC	•			
	ISOLATION RESISTANCE					
	EMC EMISSION Note.6	Compliance to BS EN/EN55015, BS EN/EN61000-3-2 Class C (@load ≥ 60%); BS EN/EN61000-3-3,GB17743 and GB17625.1,EAC TP TC 020				
	EMC IMMUNITY	Compliance to BS EN/EN61000-4-2,3,4,5,6,8,11; BS EN/EN61547, light industry level (surge immunity Line-Line 2KV),EAC TP TC 020				
H	MTBF	2938.9K hrs min. Telcordia SR-332 (E	Bellcore); 299.8K hrs min. MIL-HI	DBK-217F (25°ℂ)		
	DIMENSION	150*53*35mm (L*W*H)				
	PACKING	0.49Kg;30pcs/15.7Kg/1.0CUFT				
NOTE	1 All parameters NOT specially mentioned are measured at 230VAC input, rated current and 25°C of ambient temperature					


### NOTE

- 1. All parameters NOT specially mentioned are measured at 230VAC input, rated current and 25°C of ambient temperature.
- 2. De-rating may be needed under low input voltages. Please refer to "STATIC CHARACTERISTIC" sections for details.
- 3. Length of set up time is measured at first cold start. Turning ON/OFF the driver may lead to increase of the set up time.
- 4. The driver is considered as a component that will be operated in combination with final equipment. Since EMC performance will be affected by the complete installation, the final equipment manufacturers must re-qualify EMC Directive on the complete installation again.
- 5. This series meets the typical life expectancy of >50,000 hours of operation when Tcase, particularly (c) point (or TMP, per DLC), is about 75°C or less.
- 6. Please refer to the warranty statement on MEAN WELL's website at http://www.meanwell.com
- 7. The ambient temperature derating of  $3.5^{\circ}\text{C}/1000\text{m}$  with fanless models and of  $5^{\circ}\text{C}/1000\text{m}$  with fan models for operating altitude higher than 2000m(6500ft).
- 8. For any application note and IP water proof function installation caution, please refer our user manual before using. https://www.meanwell.com/Upload/PDF/LED\_EN.pdf
- 10. The dimming memory function needs at least 5 seconds to complete.  $\label{eq:complete}$
- 11. The matching mode of TY1 type is on-off-on-off-on by AC or DC power.
- 12. To fulfill requirements of the latest ErP regulation for lighting fixtures, this LED power supply can only be used behind a switch without permanently connected to the mains.
- X Product Liability Disclaimer: For detailed information, please refer to https://www.meanwell.com/serviceDisclaimer.aspx

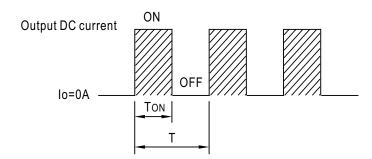
File Name: PWM-60 IoT-SPEC 2022-02-18



## **■ DIMMING OPERATION**



- lepha Dimming principle for PWM style output
- $\boldsymbol{\cdot}$  Dimming is achieved by varying the duty cycle of the output current.



Duty cycle(%) = 
$$\frac{\text{ToN}}{\text{T}} \times 100\%$$

Output PWM frequency: up to 4KHz

#### ★Bluetooth control

 To be used through APP available on Apple Store and Google Play Store for iOS and Android. Search: BLE with Casambi/TY1 with Smart Life/SVA with Silvair Example:






The APP for BLE type is "Casambi" The APP for TY1 type is "Smart Life" The APP for SVA type is "Silvair"











### ■OFFICIAL WEBSITE AND ECOSYSTEM INFORMATION

#### **CASAMBI**

The real time Bluetooth IC temperature is shown in the APP. In case it reaches above 72 °C (equivalent to Tc 85°C), the driver will be turn off to provide a protection. In case the units is cooled down, it can be manually turn ON and back to normal operation again.

NOTE: 1.This software temperature protection is an extra independent function from driver its own hardware over temperature protection(when it is enabled, it needs re-AC power on to recover).

2.In general the software temperature protection is triggered before the hardware one when in over temperature.

3.Website: https://www.casambi.com

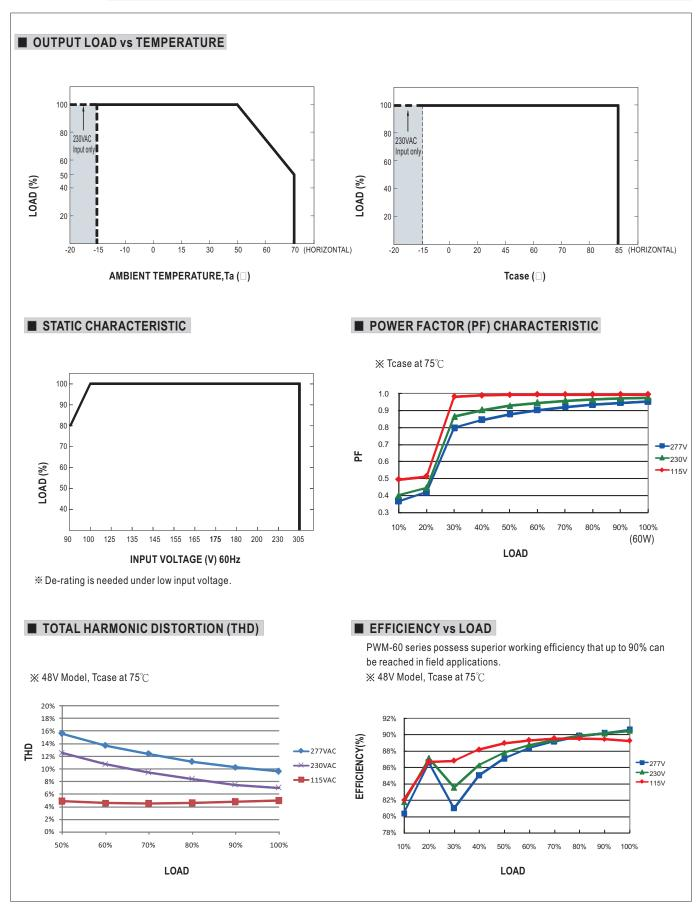


NOTE: 1.Website: https://www.tuya.com

### **SILVAIR**

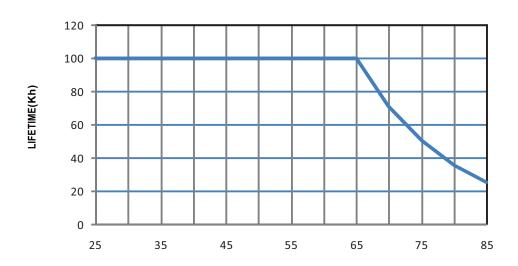
NOTE: 1.Website: https://www.silvair.com







## ■ LIFE TIME

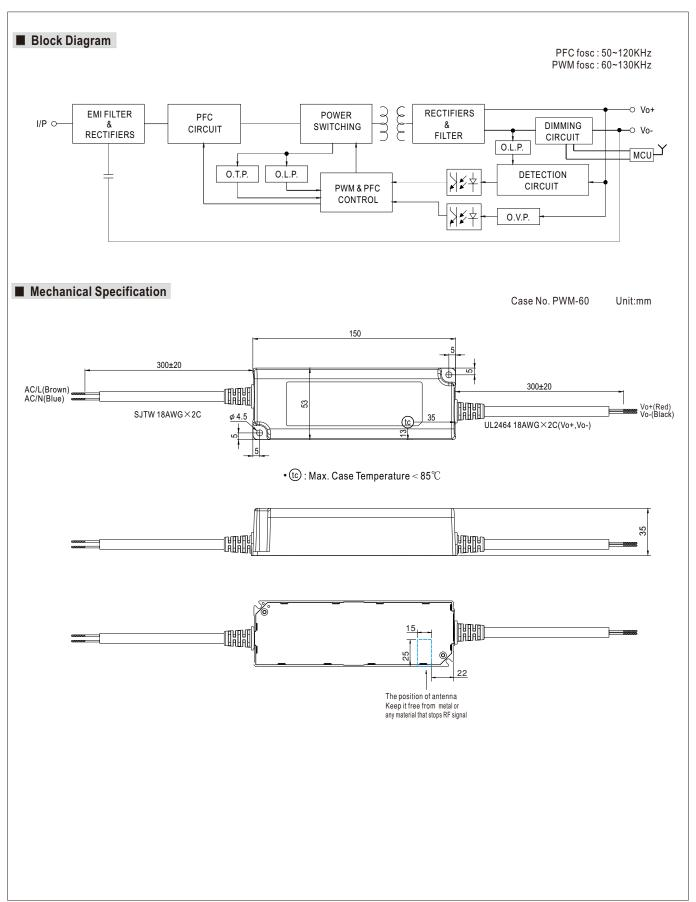


Tcase(°C)

## ■ Bluetooth mesh LED driver for intelligent lighting Application

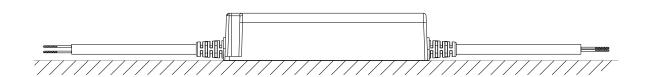






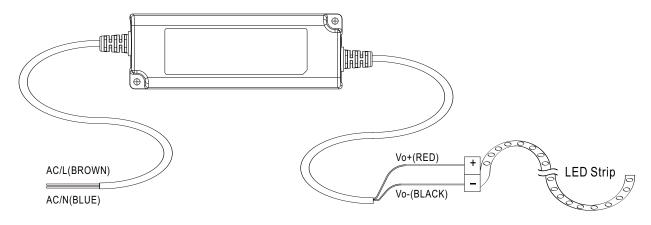


## ■ Recommend Mounting Direction



### ■ Installation Manual

### **○Connection for Blank-type**



#### **○**Cautions

- Before commencing any installation or maintenance work, please disconnect the power supply from the utility. Ensure that it cannot be re-connected inadvertently!
- Keep proper ventilation around the unit and do not stack any object on it. Also a 10-15 cm clearance must be kept when the adjacent device is a heat source.
- Mounting orientations other than standard orientation or operate under high ambient temperature may increase the internal component temperature and will require a de-rating in output current.
- Current rating of an approved primary /secondary cable should be greater than or equal to that of the unit. Please refer to its specification.
- For LED drivers with waterproof connectors, verify that the linkage between the unit and the lighting fixture is tight so that water cannot intrude into the system.
- For dimmable LED drivers, make sure that your dimming controller is capable of driving these units.PWM series require 0.15mA each unit.
- Tc max. is identified on the product label. Please make sure that temperature of Tc point will not exceed limit.
- Suitable for indoor use or outdoor use without direct sunlight exposure. Please avoid immerse in the water over 30 minutes.
- The power supply is considered as a component that will be operated in combination with final equipment. Since EMC performance will be affected by the complete installation, the final equipment manufacturers must re-qualify EMC Directive on the complete installation again.