IEC Appliance Outlet F, Snap-in Mounting, Front Side, Solder or Quick-connect Terminal





Description

- Panel mount :

Te all stands at Deale

- Snap-in version front side
- Connector , Pin temperature 70 °C , Protection class I
 Variants with factory mounted inlet gasket and sealing kit for IP54 into
- the equipement and the pluggable power supply - Solder / Quick Connect

Unique Selling Proposition

- Variants made from plant-based plastics with 2.75 kg CO2 reduction per packaging unit
- The plant-based plastics meet the increased glow wire test require-
- ments according to IEC 60695-2-12 and -13
- For use in unattended household appliances according to IEC 60335-1

See below: Approvals and Compliances

Other versions on request

- Other panel thickness
- Types for rivet mounting available upon request
- Variant with notch for V-Lock mating Cordsets

References

Alternative: version with integrated light pipes 6600-5

Weblinks

pdf data sheet, html datasheet, General Product Information, Approvals, Distributor-Stock-Check, Accessories, Detailed request for product

Newly available variants corresponding to V-Lock mating cordset. The connector is equipped with a notch intended for use with the latching cordset. The cord latching system prevents against accidental removal of the cordset.

Technical Data			
Ratings IEC	10A / 250VAC; 50Hz	Appliance inlet/-outlet	F acc. to IEC 60320-3
Ratings UL/CSA	15 A / 250 VAC; 60 Hz		UL 60320-1, CSA C22.2 no. 60320-1
Dielectric Strength	> 2 kVAC between L-N > 2 kVAC between L/N-PE (1 min/50 Hz)		(for cold conditions) pin-temperature 70 °C, 10A, Protection Class I
Allowable Operation Tempe- rature	-25 °C to 70 °C		
IP-Protection	front side IP30 acc. to IEC 60529		
Protection against electric shock	Suitable for appliances with protection class I acc. to IEC 61140		
Terminal	Solder / Quick Connect		
Panel Thickness S	Snap-in: 1/1.2/1.5/2/2.5/3 mm		
Material: Housing	Thermoplastic, black, UL 94V-0		

Approvals and Compliances

Detailed information on product approvals, code requirements, usage instructions and detailed test conditions can be looked up in Details about Approvals

SCHURTER products are designed for use in industrial environments. They have approvals from independent testing bodies according to national and international standards. Products with specific characteristics and requirements such as required in the automotive sector according to IATF 16949, medical technology according to ISO 13485 or in the aerospace industry can be offered exclusively with customer-specific, individual agreements by SCHURTER.

6600-4

Approvals

The approval mark is used by the testing authorities to certify compliance with the safety requirements placed on electronic products. Approval Reference Type: 6600-4

Approval Logo	Certificates	Certification Body	Description
10	VDE Approvals	VDE	Certificate Number: 40017345
c FL [®] us	UL Approvals	UL	UR File Number: E103791
	CCC Approvals	CCC	CCC Certificate Number: 2020180204017597

Product standards

Product standards that are referenced

Organization	Design	Standard	Description
IEC.	Designed according to	IEC 60320-1	Appliance couplers for household and similar general purposes
IEC.	Designed according to	IEC 60320-3	Appliance couplers for household and similar general purposes
(UL)	Designed according to	UL 60320-1	Standard for Attachment Plugs and Receptacles
GE Group	Designed according to	CSA C22.2 no. 60320-1	General Use Receptacles, Attachment Plugs, and Similar Wiring Devices

Application standards

Application standards where the product can be used

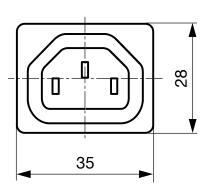
• •	•		
Organization	Design	Standard	Description
I <u>EC</u>	Suitable for applications acc.	IEC/UL 62368-1	Audio/video, information and communication technology equipment - Part 1: Safety requirements
IEC	Suitable for applications acc.	IEC 60335-1	Safety of electrical appliances for household and similar purposes. Meets the requirements for appliances in unattended use. This includes the enhanced requirements of glow wire tests acc. to IEC 60695-2-11 or -12 & -13.

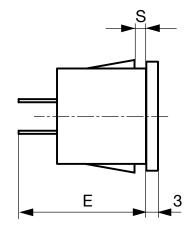
Compliances

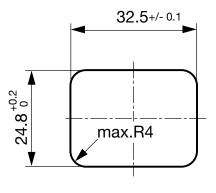
The product complies with following Guide Lines

Identification	Details	Initiator	Description
CE	CE declaration of conformity	SCHURTER AG	The CE marking declares that the product complies with the applicable requirements laid down in the harmonisation of Community legislation on its affixing in accordance with EU Regulation 765/2008.
UK CA	UKCA declaration of conformity	SCHURTER AG	The UKCA marking declares that the product complies with the applicable requirements laid down in the British Amendment of Regulation (EC) 765/2008.
ROHS	RoHS	SCHURTER AG	Directive RoHS 2011/65/EU, Amendment (EU) 2015/863
©	China RoHS	SCHURTER AG	The law SJ / T 11363-2006 (China RoHS) has been in force since 1 March 2007. It is similar to the EU directive RoHS.
REACH	REACH	SCHURTER AG	On 1 June 2007, Regulation (EC) No 1907/2006 on the Registration, Evaluation, Authorization and Restriction of Chemicals 1 (abbreviated as "REACH") entered into force.
-Lock		SCHURTER AG	V-Lock system are based on a matching plug-dose combination. The connector is equipped with a notch intended for use with the latching cordset. The cord latching system prevents against accidental removal of the cordset.
00	White Paper Glow wire test	SCHURTER AG	Meets the requirements of IEC 60335-1 for appliances in unattended use. This includes the enhanced requirements of glow wire tests acc. to IEC 60695-2-11 or -12 &-13.
AD	Green Line	SCHURTER AG	Green Line products are aligned with the UN's Strategic Development Goals (SDGs). Components of the products are made of sustainable, environmentally friendly materials. These include, for example, bio-based plastics or lead-free metal alloys. Products in this line can also support the economical, intelligent use of resources.

Dimensions [mm] 6600-4







E: Solder terminals: 24.1 mm

- E: Quick connect terminals 4.8 x 0.8 mm: 26.5 mm
- E: Quick connect terminals 6.3 x 0.8 mm: 27.5 mm

All Variants

Protection Class	Panel mounting	Panel Thickness s [mm]	Terminal	IP Protection Class Front Side	\$	Order Number
L	-	-	Solder / Quick Connect	IP30		6600.4315
L	Snap-in	1	Quick connect terminals 4.8 x 0.8 mm	IP30		6600.4210
L	Snap-in	1	Quick connect terminals 4.8 x 0.8 mm	IP30		6600.4210.21
I	Snap-in	1.2	Quick connect terminals 4.8 x 0.8 mm	IP30		6600.4212
I	Snap-in	1.2	Quick connect terminals 4.8 x 0.8 mm	IP30		6600.4212.21
I	Snap-in	1.5	Quick connect terminals 4.8 x 0.8 mm	IP30	•	3-144-645
I	Snap-in	1.5	Quick connect terminals 4.8 x 0.8 mm	IP30		6600.4215
I	Snap-in	1.5	Quick connect terminals 4.8 x 0.8 mm	IP30		6600.4215.21
1	Snap-in	2	Quick connect terminals 4.8 x 0.8 mm	IP30		6600.4220
I	Snap-in	2	Quick connect terminals 4.8 x 0.8 mm	IP30		6600.4220.21
I	Snap-in	2.5	Quick connect terminals 4.8 x 0.8 mm	IP30		6600.4225
I	Snap-in	2.5	Quick connect terminals 4.8 x 0.8 mm	IP30		6600.4225.21
I	Snap-in	3	Quick connect terminals 4.8 x 0.8 mm	IP30		6600.4230
I	Snap-in	3	Quick connect terminals 4.8 x 0.8 mm	IP30		6600.4230.21
I	Snap-in	1	Quick connect terminals 6.3 x 0.8 mm	IP30		6600.4310
I	Snap-in	1	Quick connect terminals 6.3 x 0.8 mm	IP30		6600.4310.21
I	Snap-in	1.2	Quick connect terminals 6.3 x 0.8 mm	IP30		6600.4312
I	Snap-in	1.2	Quick connect terminals 6.3 x 0.8 mm	IP30		6600.4312.21
I	Snap-in	1.5	Quick connect terminals 6.3 x 0.8 mm	IP30	٠	3-144-643
I	Snap-in	1.5	Quick connect terminals 6.3 x 0.8 mm	IP30		6600.4315
I	Snap-in	1.5	Quick connect terminals 6.3 x 0.8 mm	IP30		6600.4315.21
I	Snap-in	2	Quick connect terminals 6.3 x 0.8 mm	IP30		6600.4320
1	Snap-in	2	Quick connect terminals 6.3 x 0.8 mm	IP30		6600.4320.21
I	Snap-in	2.5	Quick connect terminals 6.3 x 0.8 mm	IP30		6600.4325
I	Snap-in	2.5	Quick connect terminals 6.3 x 0.8 mm	IP30		6600.4325.21

Protection Class	Panel mounting	Panel Thickness s [mm]	Terminal	IP Protection Class Front Side	\$	Order Number
I	Snap-in	3	Quick connect terminals 6.3 x 0.8 mm	IP30		6600.4330
I	Snap-in	3	Quick connect terminals 6.3 x 0.8 mm	IP30		6600.4330.21
I	Snap-in	1	Solder terminals	IP30		6600.4110
I	Snap-in	1	Solder terminals	IP30		6600.4110.21
I	Snap-in	1.2	Solder terminals	IP30		6600.4112
I	Snap-in	1.2	Solder terminals	IP30		6600.4112.21
I	Snap-in	1.5	Solder terminals	IP30	•	3-144-644
I	Snap-in	1.5	Solder terminals	IP30		6600.4115
I	Snap-in	1.5	Solder terminals	IP30		6600.4115.21
I	Snap-in	2	Solder terminals	IP30	•	3-144-646
I	Snap-in	2	Solder terminals	IP30		6600.4120
I	Snap-in	2	Solder terminals	IP30		6600.4120.21
I	Snap-in	2.5	Solder terminals	IP30		6600.4125
I.	Snap-in	2.5	Solder terminals	IP30		6600.4125.21
I	Snap-in	3	Solder terminals	IP30		6600.4130
I	Snap-in	3	Solder terminals	IP30		6600.4130.21

Most Popular.

Availability for all products can be searched real-time:https://www.schurter.com/en/Stock-Check/Stock-Check-SCHURTER

Suffix ".21" corresponds to the version with V-Lock mating cordset. The connector is equipped with a notch intended for use with the latching cordset. The cord latching system prevents against accidental removal of the cordset.

Articles for enhanced glow wire test requirements acc. IEC 60695-2-12 and -13 can be ordered with ending ".15" (xxxx.xxxx.15). They are suitable for the use in unattended household equipment acc. IEC 60335-1.

Packaging unit	50 Pcs
----------------	--------

Accessories



Wire_Harness Wire harness for SCHURTER products

Description



Assorted_Covers Rear Cover

0859.0047



RC320 Rear Cover for Power Entry Module

Description



Cord_retaining_kits Cord retaining strain relief

Countersunk, D	4700.0004
Countersunk, F	4700.0006

Mating Inlets/Plugs

Category / Description

Plug Overview complete



4732, Mounting: Power Cord, Plug: IEC E, Cable	4732
4735, Mounting: Power Cord, Plug: IEC E, Cable	4735
9009, Mounting: Plug: IEC E, Screw clamps	9009
4733, Mounting: Power Cord, Plug: IEC E, Cable	4733
4736, Mounting: Power Cord, Plug: IEC E, Cable	4736

Mating Inlets/Plugs shuttered

Interconnection Cord Overview complete



VAC13KS, Interconnection, V-Lock cord retaining, 0.6 m, Connector IEC C13, H05VV-F3G0.75 / SVT 3x18 AWG, black	3-100-354
VAC13KS, Interconnection, V-Lock cord retaining, 3.0 m, Connector IEC C13, SVT 3x18 AWG, black	3-100-361
VAC13KS, Interconnection, V-Lock cord retaining, 1.8 m, Connector IEC C13, H05VV-F3G0.75 / SVT 3x18 AWG, black	3-100-734
VAC13KS, Interconnection, V-Lock cord retaining, 2.0 m, Connector IEC C13, H05VV-F3G0.75 / SVT 3x18 AWG, black	6051.2007
VAC13KS, Interconnection, V-Lock cord retaining, 1.5 m, Connector IEC C13, H05VV-F3G0.75, black	6051.2067

18.10.2023

...