EVERLIGHT ELECTRONICS CO., LTD.

Technical Data Sheet

TOP View LEDs

Features

- P-LCC-2 package.
- White package.
- Optical indicator.
- Colorless clear window.
- Wide viewing angle.
- Suitable for vapor-phase reflow, Infrared reflow and wave solder processes.
- Computable with automatic placement equipment.
- Available on tape and reel (8mm Tape).
- Pb-free.

Descriptions


• The 67-21 series is available in soft orange, green, blue and yellow. Due to the package design, the LED has wide viewing angle and optimized light coupling by inter reflector. This feature makes the SMT TOP LED ideal for light pipe application. The low current requirement makes this device ideal for portable equipment or any other application where power is at a premium.

Applications

- Automotive: backlighting in dashboard and switch.
- Telecommunication: indicator and backlighting in telephone and fax.
- Flat backlight for LCD, switch and symbol.
- Light pipe application.
- General use.

Device Selection Guide

Material	Emitted Color	Lens Color
AlGaInP	Hyper Red	Water Clear

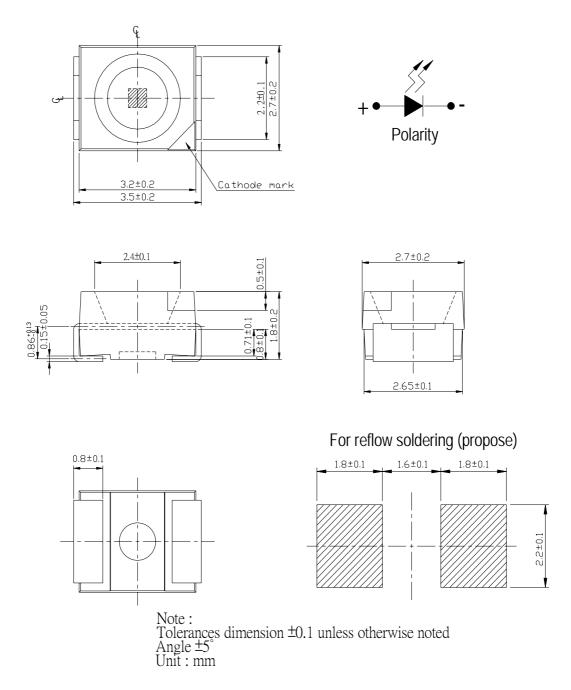


EVERLIGHT

67-21SURC/S530-XX/TR8



Package Dimensions



Everlight Electronics Co., Ltd. Device No. : DSE-671-156 http://www.everlight.com prepared date: 08.02.2004 Rev. 1.1 Page: 2 of 10 Prepared by: Teresa

Absolute Maximum Ratings (Ta=25°C)

Parameter	Symbol	Rating	Unit
Reverse Voltage	VR	5	V
Forward Current	IF	25	mA
Operating Temperature	Topr	-40 ~ +85	°C
Storage Temperature	Tstg	-40~ +100	°C
Soldering Temperature	Tsol	260 (for 5 second)	°C
Electrostatic Discharge	ESD	2000	V
Power Dissipation	Pd	60	mW
Peak Forward Current(Duty			
1/10 @ 1KHz)	IFP	60	mA

Everlight Electronics Co., Ltd. Device No. : DSE-671-156 http://www.everlight.com prepared date: 08.02.2004 Rev. 1.1 Page: 3 of 10 Prepared by: Teresa

Electro-Optical Characteristics (Ta=25°C)

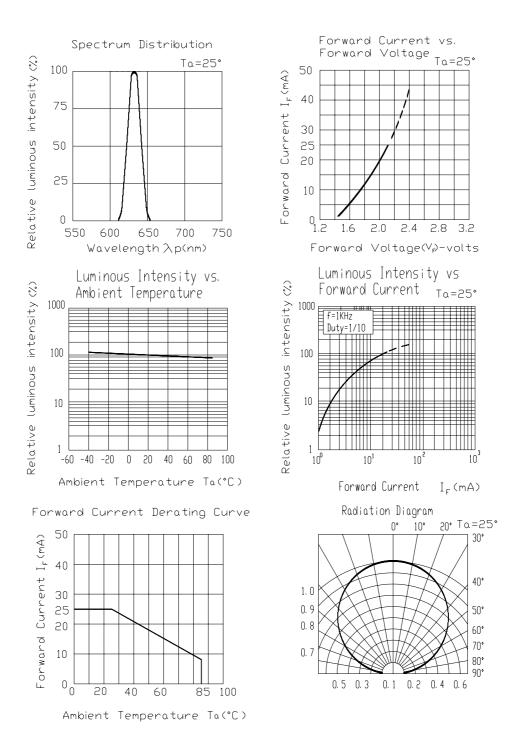
Parameter	Symbol	*Chip Rank	Min.	Тур.	Max.	Unit	Condition	
Luminous intensity	Iv	A2	40	55				
		A3	50	85		mcd	IF=20mA	
		A4	63	106				
		A5	80	133				
		A6	100	177				
		A7	125	215				
		A8	140	251				
Viewing Angle	2 0 1/2			120		deg	IF=20mA	
Peak Wavelength	λp			632		nm	IF=20mA	
Dominant Wavelength	λd			624		nm	IF=20mA	
Spectrum Radiation Bandwidth	Δλ			20		nm	IF=20mA	
Forward Voltage	VF			2.0	2.4	V	IF=20mA	
Reverse Current	Ir				10	μ A	VR=5V	

*67-21SURC/S530-<u>XX</u>/TR8



Everlight Electronics Co., Ltd. Device No. : DSE-671-156 http://www.everlight.com prepared date: 08.02.2004 Rev. 1.1 Page: 4 of 10 Prepared by: Teresa

Typical Electro-Optical Characteristics Curves



Everlight Electronics Co., Ltd. Device No. : DSE-671-156 http://www.everlight.com prepared date: 08.02.2004 Rev. 1.1 Page: 5 of 10 Prepared by: Teresa



EVERLIGHT ELECTRONICS CO., LTD.

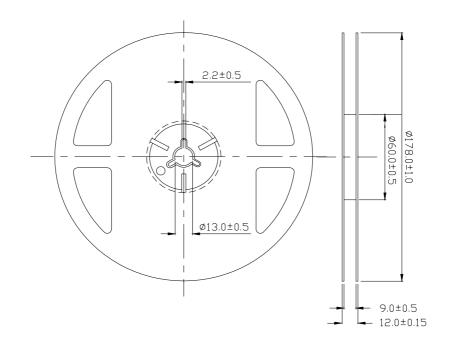
67-21SURC/S530-XX/TR8

Label explanation

- **CAT: Luminous Intensity Rank**
- HUE: Dom. Wavelength Rank
- **REF: Forward Voltage Rank**



Reel Dimensions

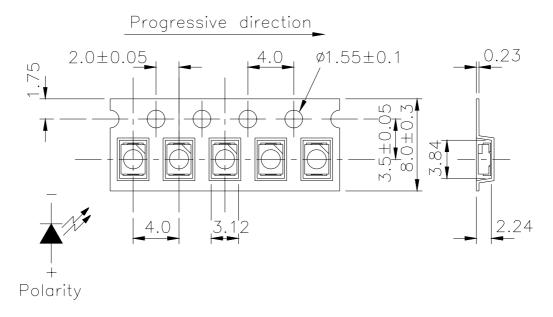


Note: The tolerances unless mentioned is ± 0.1 mm, Unit = mm

Everlight Electronics Co., Ltd. Device No. : DSE-671-156 http://www.everlight.com prepared date: 08.02.2004 Rev. 1.1 Page: 6 of 10 Prepared by: Teresa

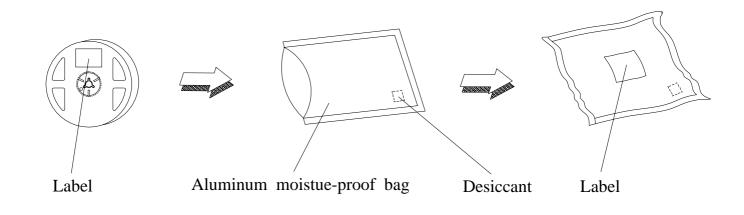


Carrier Tape Dimensions: Loaded quantity 2000 PCS per reel.



Note: The tolerances unless mentioned is ± 0.1 mm Unit = mm

Moisture Resistant Packaging



Everlight Electronics Co., Ltd. Device No. : DSE-671-156 http://www.everlight.com prepared date: 08.02.2004 Rev. 1.1 Page: 7 of 10 Prepared by: Teresa



Reliability Test Items And Conditions

The reliability of products shall be satisfied with items listed below.

Confidence level : 90%

LTPD: 10%

No.	Items	Test Condition	Test Hours/Cycles	Sample Size	Ac/Re
1	Reflow Soldering	Temp. : 260°C±5°C Min. 5sec.	6 min	22 PCS.	0/1
2	Temperature Cycle	H : +100°C 15min ∫ 5 min L : -40°C 15min	300 Cycles	22 PCS.	0/1
3	Thermal Shock	H: +100°C 5min $\int 10 \sec$ L: -10°C 5min	300 Cycles	22 PCS.	0/1
4	High Temperature Storage	Temp. : 100℃	1000 Hrs.	22 PCS.	0/1
5	Low Temperature Storage	Temp. : -40°℃	1000 Hrs.	22 PCS.	0/1
6	DC Operating Life	$I_F = 20 \text{ mA}$	1000 Hrs.	22 PCS.	0/1
7	High Temperature / High Humidity	85℃/ 85%RH	1000 Hrs.	22 PCS.	0/1

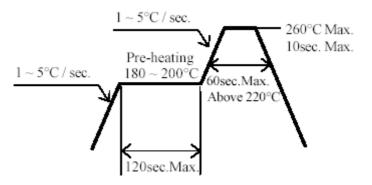
http://www.everlight.com prepared date: 08.02.2004

Precautions For Use

1. Over-current-proof

Customer must apply resistors for protection, otherwise slight voltage shift will cause big current change (Burn out will happen).

- 2. Storage
 - 2.1 Do not open moisture proof bag before the products are ready to use.
- 2.2 Before opening the package, the LEDs should be kept at 30° C or less and 90%RH or less.
- 2.3 The LEDs should be used within a year.
- 2.4 After opening the package, the LEDs should be kept at 30° C or less and 70%RH or less.
- 2.5 The LEDs should be used within 168 hours (7 days) after opening the package.
- 2.6 If the moisture absorbent material (silica gel) has faded away or the LEDs have exceeded the storage time, baking treatment should be performed using the following conditions.
 Baking treatment : 60±5°C for 24 hours.
- 3. Soldering Condition
- 3.1 Pb-free solder temperature profile



3.2 Reflow soldering should not be done more than two times.

3.3 When soldering, do not put stress on the LEDs during heating.

3.4 After soldering, do not warp the circuit board.

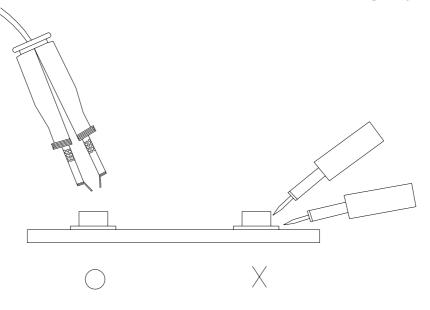
4.Soldering Iron

Each terminal is to go to the tip of soldering iron temperature less than 280° C for 3 seconds within once in less than the soldering iron capacity 25W. Leave two seconds and more intervals, and do soldering of each terminal. Be careful because the damage of the product is often started at the time of the hand solder.

http://www.everlight.com prepared date: 08.02.2004

5.Repairing

Repair should not be done after the LEDs have been soldered. When repairing is unavoidable, a double-head soldering iron should be used (as below figure). It should be confirmed beforehand whether the characteristics of the LEDs will or will not be damaged by repairing.



EVERLIGHT ELECTRONICS CO., LTD. Office: No 25, Lane 76, Sec 3, Chung Yang Rd, Tucheng, Taipei 236, Taiwan, R.O.C

Tel: 886-2-2267-2000, 2267-9936 Fax: 886-2267-6244, 2267-6189, 2267-6306 http://www.everlight.com

Everlight Electronics Co., Ltd. Device No. : DSE-671-156

http://www.everlight.com prepared date: 08.02.2004

Rev. 1.1 Page: 10 of 10 Prepared by: Teresa