

# Maximun Ratings and Electrical Characteristics at 25 °C

SYMBOL	PARAMETER		FB15-15L, FB25-25L, FB35-35L, FB40, FB50						
			00	01	02	03	06	08	10
V <sub>RRM</sub>	Peak Recurrent Reverse Voltage (V)		50	100	200	400	600	800	1000
V <sub>RMS</sub>	Maximum RMS Voltage (V)		35	70	140	280	420	560	700
V <sub>R</sub>	Recommended Input Voltage (V)		20	40	80	125	250	380	500
		FB15	15 A						
	Max. Forward Current R-load	FB25	25 A						
	At Tcase = 55 °C	FB35	35 A						
		FB40	40 A						
		FB50	50 A						
		FB15	10 A						
	Max. Forward Current R-load	FB25	17 A						
I <sub>F (AV)</sub>	At Tcase = 90 °C	FB35	20 A						
. ()		FB40	25 A						
		FB50	35 A						
		FB15				8 A			
	Max. Forward Current R-load	FB25				10 A			
	with Al Square Chassis (200 cm <sup>2</sup> x 3mm)	FB35	12 A						
	At Tamb = 45 ℃	FB40	14 A						
		FB50				16 A			



### Maximum Ratings and Electrical Characteristics at 25 °C

	PARAMETER		FB15-15L, FB25-25L, FB35-35L, FB40, FB50						
SYMBOL			00	01	02	03	06	08	10
I <sub>EBM</sub>	_	FB15				60 A			
	Recurrent peak forward current	FB25				75 A			
		FB35	75 A						
		FB40	100 A						
		FB50				100 A			
		FB15				300 A			
	 10 ms. Peak forward surge current 	FB25	300 A						
I <sub>FSM</sub>		FB35	400 A						
		FB40				400 A			
		FB50				400 A			
l²t		FB15	450 A2sec						
	I <sup>2</sup> t value for fusing (t = 10 ms)	FB25	450 A2sec						
		FB35	800 A2sec						
		FB40	800 A2sec						
		FB50	800 A2sec						
T <sub>j</sub>	Operating Temperature Range		-55 to + 150 °C						
T <sub>stg</sub>	Storage Temperature Range		-55 to + 150 °C						

# Electrical Characteristics at Tamb = 25 °C

	l <sub>F</sub> = 7.5 A	FB15	1.1 V
	Max. Forward voltage drop per $I_{F} = 12.5 \text{ A}$	FB25	1.1 V
V <sub>F</sub>	element at $I_F = 17.5 \text{ A}$	FB35	1.1 V
	I <sub>F</sub> = 20 A	FB40	1.1 V
	l <sub>F</sub> = 25 A	FB50	1.1 V
I <sub>R</sub>	Max. Reverse current per element at $V_{_{\text{RRM}}}$		5μΑ
R <sub>thj-c</sub>	Typical Thermal resistance junction to case (Note 1)		1.5 ºC/W
	Isolation voltage from case to leads		2500 Vac

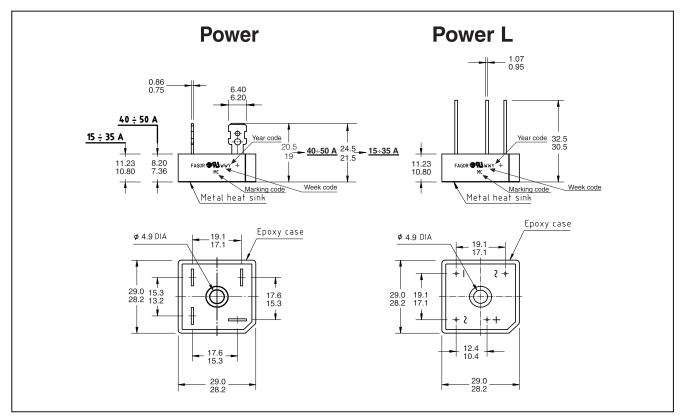
(Note 1) With heatsink



### Ordering information

PREFERRED P/N	PACKAGE CODE	DELIVERY MODE	BASE QUANTITY	UNIT WEIGHT (g)	
FB2502	POWER	BOX POWER	50	16.5	
FB2502L	B2502L POWER BOX POWER L		50	15.6	
FB5002 POWER B		BOX POWER	50	14.5	

## Package Outline Dimensions: (mm) Power - Power L





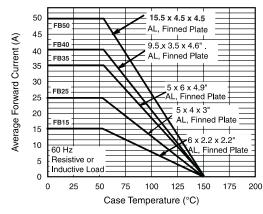


Fig. 1 - Maximum Output Rectified Current

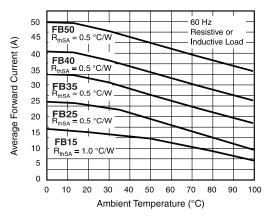


Fig. 2 - Maximum Output Rectified Current

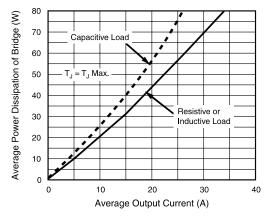


Fig. 3 - Maximum Power Dissipation

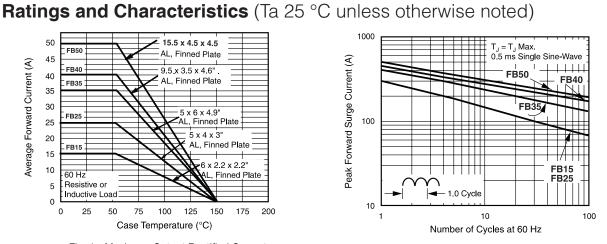


Fig. 4 - Maximum Non-Repetitive Peak Forward Surge Current Per Diode

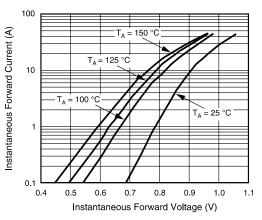


Fig. 5 - Typical Instantaneous Forward Characteristics Per Diode

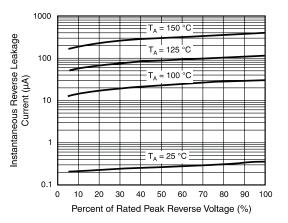


Fig. 6 - Typical Reverse Leakage Characteristics Per Diode



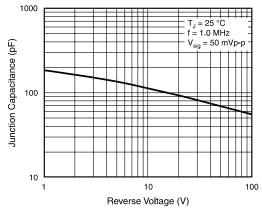


Fig. 7 - Typical Junction Capacitance Per Diode

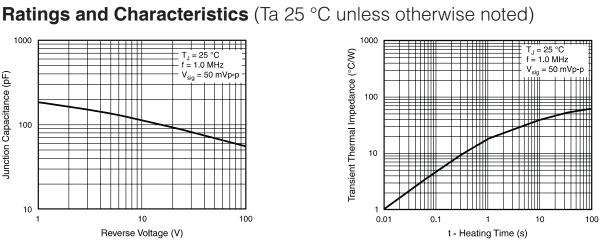


Fig. 8 - Typical Transient Thermal Impedance Per Diode



#### **Revision History**

DATE	REVISION	DESCRIPTION OF CHANGES	
11-Sep-2012	0	Original Data Sheet	
20-Jul-2016	1	Eliminate Power-M family and general review	
24-Jan-2018	2	Total height dimension clarified	

### Disclaimer

All product, product specifications and data are subject to change without notice to improve reliability, function or design or otherwise.

Fagor Electrónica, S. Coop., its affiliates, agents, and employees, and all persons acting on its or their behalf (collectively, "Fagor"), disclaim any and all liability for any errors, inaccuracies or incompleteness contained in any datasheet or in any other disclosure relating to any product.

Fagor makes no warranty, representation or guarantee regarding the suitability of the products for any particular purpose or the continuing production of any product. To the maximum extent permitted by applicable law, Fagor disclaims (i) any and all liability arising out of the application or use of any product, (ii) any and all liability, including without limitation special, consequential or incidental damages, and (iii) any and implied warranties, including warranties of fitness for particular purpose, non-infringement and merchantability.

Statements regarding the suitability of products for certain types of applications are based on Fagor's knowledge of typical requirements that are often placed on Fagor products in generic applications. Such statements are not binding statements about the suitability of products for a particular application. It is the cutomer's responsibility to validate that a particular product with the properties described in the product specification is suitable for use in a particular application. Parameters provided in datasheets and/ or specifications may vary in different applications and performance may vary over time. All operating parameters, including typical parameters, must be validated for each customer application by the customer's technical experts. Product specifications do not expand or otherwise modify Fagor's terms and conditions or purchase, including but not limited to the warranty expressed therein.

Except as expressly indicated in writing. Fagor products are not designed for use in medical, life-saving, or life-sustaining applications or for any other application in which the failure of the Fagor product could result in personal injury or death. Customers using or selling Fagor products not expressly indicated for use in such applications do so at their own risk and agree to fully indemnify and hold Fagor and its distributors harmless from and against any and all claims, liabilities, expenses and damages arising or resulting in connection with such use or sale, including attomeys fees, even if such claim alleges that Fagor or its distributor was negligent regarding the design or manufacture of the part. Please contact authorized Fagor personnel to obtain written terms and conditions regarding products designed for such applications.

No license, express or implied, by estoppel or otherwise, to any intellectual property rights is granted by this document or by any conduct of Fagor. Products names and markings noted herein may be trademarks of their respective owners.