IEC Appliance Inlet C14 with Filter, Circuit Breaker TA35 (recessed)







Screw-on with IP67

Screw-on A

Screw-on B





70° C

Description

- Panel mount :

Screw-on or snap-in mounting from front side

- 3 Functions:

Appliance Inlet protection class I or II , Circuit breaker type TA35 2-pole . Line filter in standard and medical version

- Quick connect terminals 6.3 x 0.8 mm

Unique Selling Proposition

- IP67 protection
- Recessed rocker switch
- Various mounting options
- V-Lock cord retaining

See below:

Approvals and Compliances

Characteristics

- All single elements are already wired
- Circuit Breaker non-illuminated or illuminated
- Suitable for use in equipment according to IEC/UL 60950
 Suitable for use in medical equipment according to IEC/UL 60601-1

Other versions on request

- Other rocker marking
- Medical version M80
- Capacitance CX1
- Variants in white
- Filter version with high inductance

References

Alternative: version without line filter DG11

Weblinks

pdf data sheet, html data sheet, General Product Information, Distributor-Stock-Check, Accessories, Detailed request for product, Landing Page

Technical Data

Ratings IEC	1 - 10 A @ Ta 40 °C / 250 VAC; 50 Hz
Ratings UL/CSA	1 - 15 A @ Ta 40 °C / 250 VAC; 60 Hz
Leakage Current	standard < 0.5 mA (250 V / 60 Hz)
	medical < 5 μA (250 V / 60 Hz)
Dielectric Strength	> 1.7 kVDC between L-N
	> 2.7 kVDC between L/N-PE
	Test voltage (2 sec)
Allowable Operation Tempe-	-25°C to 60°C
rature	
Climatic Category	25/060/21 acc. to IEC 60068-1
IP-Protection	from front side IP40 or IP65 / IP67 acc.
	to IEC 60529
Protection Class	Suitable for appliances with protection
	class I or II acc. to IEC 61140
Terminal	Quick connect terminals 6.3 x 0.8 mm
Panel Thickness S	Screw: max 8 mm
	Mounting screw torque max 0.5 Nm
	: S =1.0/1.2/1.5/2.0/2.5/3.0 mm
Material: Housing	Thermoplastic, black, UL 94V-0

appliance inlet/-outlet	C14 C18 acc. to IEC 60320-1 UL 498, CSA C22.2 no. 42 (for cold conditions) pin-temperature 70 °C, 10 A, Protection Class I or II
Circuit Breakers	Acc. IEC/EN 60934, UL 1077, CSA 22.2 no. 235 2-pole rocker switch, illuminated or non-illuminated. Optional with undervoltageor remote trip release Short circuit capacity Icn: 2000 A
Line Filter	Standard and Medical Version, IEC 60939, UL 60939-3, CSA C22.2 no. 8 Technical Details
MTBF	> 100'000h acc. to MIL-HB-217 F

Approvals and Compliances

Detailed information on product approvals, code requirements, usage instructions and detailed test conditions can be looked up in Details about Approvals

SCHURTER products are designed for use in industrial environments. They have approvals from independent testing bodies according to national and international standards. Products with specific characteristics and requirements such as required in the automotive sector according to IATF 16949, medical technology according to ISO 13485 or in the aerospace industry can be offered exclusively with customer-specific, individual agreements by SCHURTER.

Approvals

The approval mark is used by the testing authorities to certify compliance with the safety requirements placed on electronic products. Approval Reference Type: DG12

Approval Logo	Certificates	Certification Body	Description
1 0	VDE Approvals	VDE	Certificate Number: 40049092
c FL °us	UL Approvals	UL	UL File Number: E495089

Product standards

Product standards that are referenced

Organization	Design	Standard	Description
<u>IEC</u>	Designed according to	IEC 60320-1	Appliance couplers for household and similar general purposes
<u>IEC</u>	Designed according to	IEC 60939	Passive filters for suppressing electromagnetic interference
<u>IEC</u>	Designed according to	IEC 61058-1	Switches for appliances. Part 1. General requirements
(U _L)	Designed according to	UL 498	Standard for Attachment Plugs and Receptacles
(U _L)	Designed according to	UL 60939-3	Electromagnetic interference filters
GF Group	Designed according to	CSA C22.2 no. 42	General Use Receptacles, Attachment Plugs, and Similar Wiring Devices
GF Group	Designed according to	CSA C22.2 no. 8	Electromagnetic interference (EMI) filters

Application standards

Application standards where the product can be used

Organization	Design	Standard	Description
<u>IEC</u>	Designed for applications acc.	IEC/UL 60950	IEC 60950-1 includes the basic requirements for the safety of information technology equipment. $ \\$
<u>IEC</u> ,	Designed for applications acc.	IEC 60601-1	Medical electrical equipment - Part 1: General requirements for basic safety and essential performance

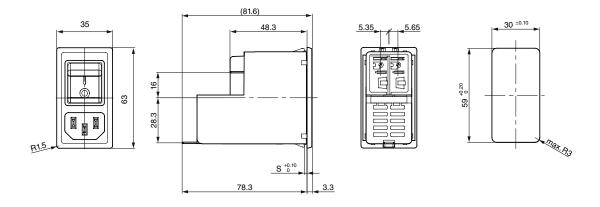
Compliances

The product complies with following Guide Lines

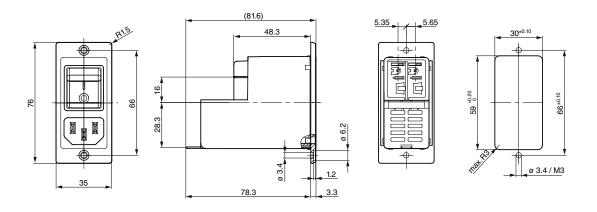
	O		
Identification	Details	Initiator	Description
C€	CE declaration of conformity	SCHURTER AG	The CE marking declares that the product complies with the applicable requirements laid down in the harmonisation of Community legislation on its affixing in accordance with EU Regulation 765/2008.
RoHS	RoHS	SCHURTER AG	Directive RoHS 2011/65/EU, Amendment (EU) 2015/836
50)	China RoHS	SCHURTER AG	The law SJ / T 11363-2006 (China RoHS) has been in force since 1 March 2007. It is similar to the EU directive RoHS.
REACH	REACH	SCHURTER AG	On 1 June 2007, Regulation (EC) No 1907/2006 on the Registration, Evaluation, Authorization and Restriction of Chemicals 1 (abbreviated as "REACH") entered into force.
V -Lock		SCHURTER AG	V-Lock system are based on a matching plug-dose combination. The connector is equipped with a notch intended for use with the latching cordset. The cord latching system prevents against accidental removal of the cordset.
T	Medical Equipment	SCHURTER AG	Suitable for use in medical equipment according to IEC/UL 60601-1

Dimensions [mm]

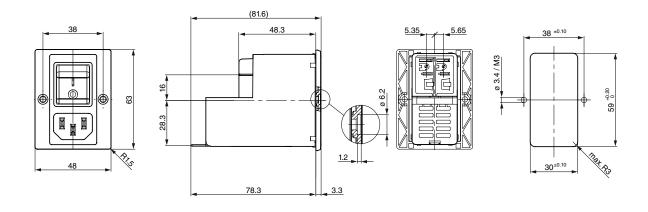
Snap-in version



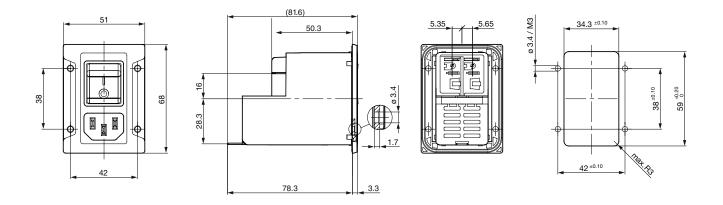
Screw-on A



Screw-on B



Screw-on with IP67



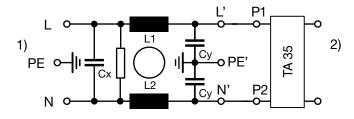
Technical Data of Filter-Components

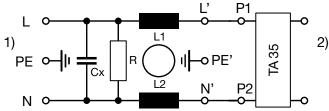
Rated Current [A]	Filter-Type	Inductances L [mH]	Capacitance CX [nF]	Capacitance CY [nF]	R [M Ω]
1	Standard Version	2 x 12	220	2.2	1
2	Standard Version	2 x 5.2	220	2.2	1
3	Standard Version	2 x 4	220	2.2	1
4	Standard Version	2 x 2	220	2.2	1
6	Standard Version	2 x 0.8	220	2.2	1
8	Standard Version	2 x 0.6	220	2.2	1
10	Standard Version	2 x 0.4	220	2.2	1
15	Standard Version	2 x 0.1	220	2.2	1
10	Medical Version (M5)	2 x 0.4	220	-	1

Diagrams

Standard Version, medical Version M80

Medical version M5, protection class I

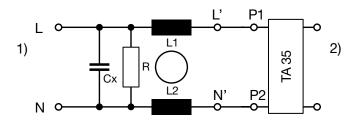




1) Line, 2) Load

1) Line, 2) Load

Medical version M5, protection class II

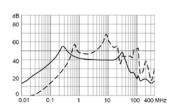


1) Line 2) Load

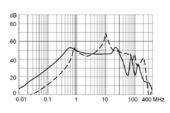
Attenuation Loss

Standard version

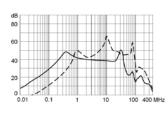
1 A



2 A

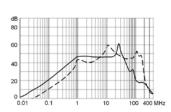


3 A

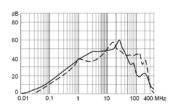


4 A

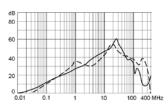
- - - - 50Ω differential mode _____ 50Ω common mode



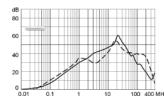
6 A



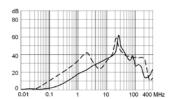
8 A



10 A

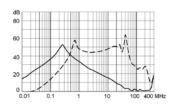


15 A

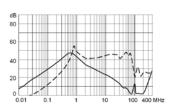


Medical version (M5)

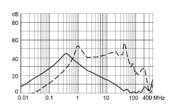
1 A



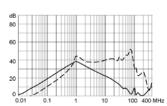
2 A



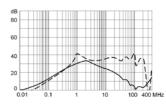
3 A



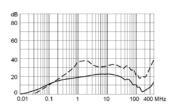
4 A



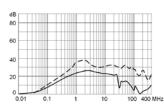
6 A



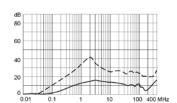
8 A



10 A



15 A

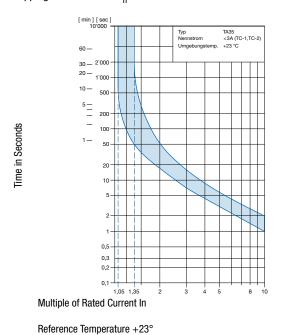


Effect of ambient temperature

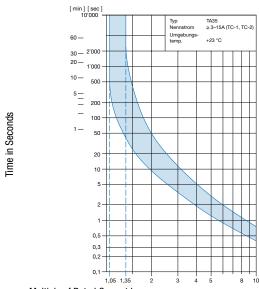
Ambient Temperature [°C]	Correction factor
-30	0.76
-20	0.81
0	0.90
+23	1.00
+40	1.03
+50	1.04
+60	1.06

Time-Current-Curves

Tripping Characteristics $I_{\rm n} < 3~{\rm A}$




Tripping Characteristics In $\geq 3 \dots \leq 15 \text{ A}$



Multiple of Rated Current In

Reference Temperature +23°

Configuration Code

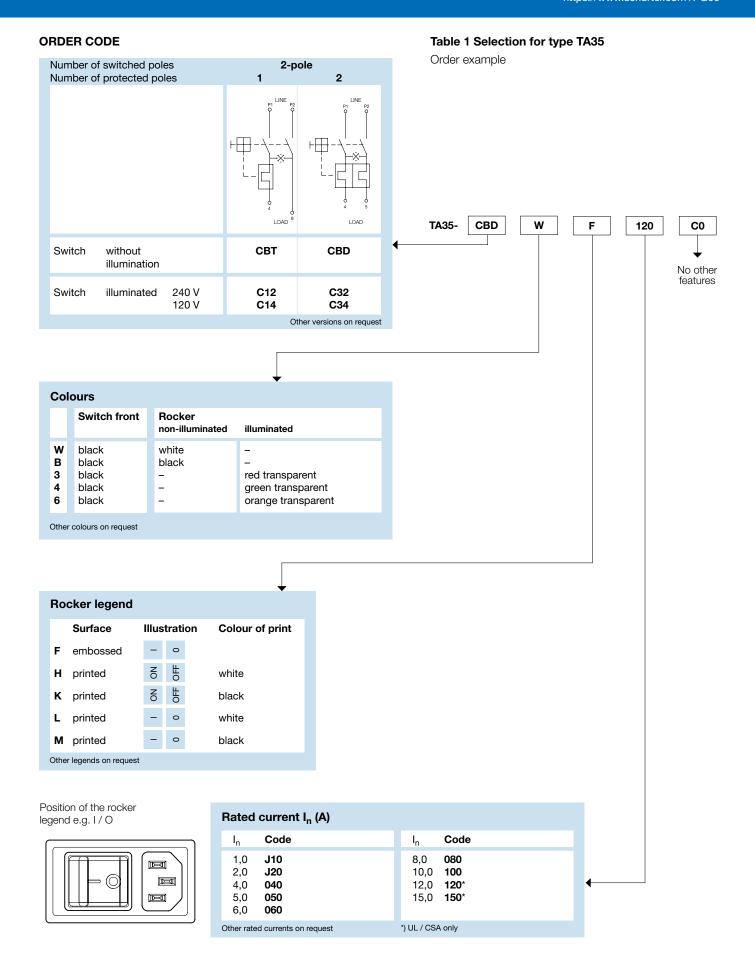






Screw version A

- 2) The rated current of the line-filter must not be exceeded in the end application.
- 3) Only on request (approvals pending)



Variants

Circuit Break	er			Filter		Connector					
Rated Cur- rent [A]	Rocker co- lour	Illumination	TA35 Code	Rated Cur- rent [A]	Filter Type	Protection Class	Color	Mounting	IP-Protection	Order Number	
1	black	non-illumi- nated	CBDBLJ10C0	1	Standard Version	1	black	Screw-on A	IP40	3-108-854	
10	white	non-illumi- nated	CBDWM100C0	10	Standard Version	I	black	Screw-on A	IP40	3-109-572	
10	white	non-illumi- nated	CBDWM100C0	10	Standard Version	I	black	Snap-in 1.5	IP40	3-109-575	
10	white	non-illumi- nated	CBDWM100C0	10	Standard Version	I	black	Screw B	IP40	3-109-698	
10	white	non-illumi- nated	CBDWM100C0	10	Standard Version	I	black	Screw	IP67	3-118-974	
15	white	non-illumi- nated	CBDWM150C0	15	Standard Version	I	black	Screw-on A	IP40	3-109-573	
2	white	non-illumi- nated	CBDWMJ20C0	2	Standard Version	1	black	Screw-on A	IP40	3-109-557	
3	white	non-illumi- nated	CBDWM030C0	3	Standard Version	I	black	Screw-on A	IP40	3-109-558	
4	black	non-illumi- nated	CBDBF040C0	4	Standard Version	1	black	Screw-on A	IP40	3-109-559	
6	white	non-illumi- nated	CBDWM060C0	6	Standard Version	1	black	Screw-on A	IP40	3-109-560	
8	white	non-illumi- nated	CBDWM080C0	8	Standard Version	1	black	Screw-on A	IP40	3-109-561	
10	white	non-illumi- nated	CBDWM100C0	10	Medical Version (M5)	I	black	Screw-on A	IP40	3-108-465	
10	white	non-illumi- nated	CBDWM100C0	10	Medical Version (M5)	1	black	Screw B	IP40	3-118-982	

Most Popular.

Availability for all products can be searched real-time:https://www.schurter.com/en/Stock-Check/Stock-Check-SCHURTER

Packaging unit 10 Pcs

Mating Outlets/Connectors

Category / Description

Appliance Outlet Overview complete



4787, Mounting: Screw-on mounting, Appliance Outlet: IEC Solder terminals, $10\,A$, Suitable for appliances with protection class I 4787 4788, Mounting: Snap-in version, Appliance Outlet: IEC Solder terminals or quick connect terminals, 10 A, Suitable for 4788 appliances with protection class I IEC Appliance Outlet F or H, Screw-on Mounting, Front Side, Solder, PCB or Quick-connect Terminal 5091

Connector Overview complete

Appliance Outlet further types to DG12



4782 Mounting: Power Cord, 3 x 1 mm² / 3 x 18 AWG, Cable, Connector: IEC C13	4782
4785 Mounting: Power Cord, 3 x 1 mm ² / 3 x 18 AWG, Cable, Connector: IEC C13	4785
4300-06 Mounting: Power Cord, 3 x 1 mm ² / 3 x 18 AWG, Cable, Connector: IEC C13	4300-06
4781 Mounting: Power Cord, 3 x 1 mm ² / 3 x 18 AWG, Cable, Connector: IEC C15	4781
4784 Mounting: Power Cord, 3 x 1 mm² / 3 x 18 AWG, Cable, Connector: IEC C15	4784
Connector further types to DG12	

Mating Outlets/Connectors shuttered



Power Cord Overview complete

VAC13KS, Overview, V-Lock cord retaining, diverse Connector IEC C13, diverse, black

VAC13KS

Power Cord further types to DG12