IEC Appliance Inlet C14 or C18 with Circuit Breaker TA35 2-pole







Screw-on with IP67 and TA35 in white with black printed symbols

Screw-on with IP67

Snap-in IP40 with TA35 red illuminated and embossed symbols





See below:

Approvals and Compliances

Description

- Panel mount :
- Screw-on version from front or rear side, snap-in version from front side
- 2 Functions:
- Appliance Inlet, protection class I or II, Circuit breaker type TA35 , 2-pole
- Pre-wired coupling
- V-Lock notch standard
- Quick connect terminal 6.3 x 0.8 mm

Unique Selling Proposition

- Variant tested for IP67 into the appliance
- Various mounting options
- Recessed rocker prevents accidental manipulation
- Compatible with V-Lock cord retention

Characteristics

- Connector and circuit breaker are prewired
- Circuit Breaker non-illuminated or illuminated
- Suitable for use in equipment according to IEC/UL 60950

Other versions on request

- Version without pre-wiring from inlet to circuit breaker
- Protection class II, 70°C
- Variants in white

References

Substitute for type 6135

Component: circuit breakers TA35 Rocker 2Pole

pdf data sheet, html data sheet, General Product Information, Distributor-Stock-Check, Accessories, Detailed request for product, Landing Page

Technical Data

Ratings IEC	10A / 250 VAC; 50 Hz
Ratings UL/CSA	15 A / 250 VAC; 60 Hz
Dielectric Strength	> 2.5 kVAC between L-N
	> 3 kVAC between L/N-PE (1 min/50 Hz)
Allowable Operation Tempe-	-25 °C to 60 °C
rature	
IP-Protection	from front side IP40 or IP67 acc. to IEC 60529
Insulation cover	Suitable for appliances with protection class I or II acc. to IEC 61140
Terminal	Quick connect terminals 6.3 x 0.8 mm
Panel Thickness S	Screw: max 8 mm
	Recommended torque min 0.25 Nm
	Snap-in: S = 1/1.2/1.5/2/2.5/3 mm
Material: Housing	Thermoplastic, black, UL 94V-0

appliance inlet/-outlet	C14 / C18 acc. to IEC 60320-1 UL 60320-1, CSA C22.2 no. 60320-1 (for cold conditions) pin-temperature 70
	°C, 10A, Protection Class I or II
Circuit Breakers	Acc. IEC/EN 60934, UL 1077, CSA 22.2 no. 235 2-pole rocker switch, illuminated or non- illuminated. Conditional short circuit Inc: 2000 A

Approvals and Compliances

Detailed information on product approvals, code requirements, usage instructions and detailed test conditions can be looked up in Details about **Approvals**

SCHURTER products are designed for use in industrial environments. They have approvals from independent testing bodies according to national and international standards. Products with specific characteristics and requirements such as required in the automotive sector according to IATF 16949, medical technology according to ISO 13485 or in the aerospace industry can be offered exclusively with customer-specific, individual agreements by SCHURTER.

Approvals

The approval mark is used by the testing authorities to certify compliance with the safety requirements placed on electronic products. Approval Reference Type: DG11

Approval Logo	Certificates	Certification Body	Description
10	VDE Approvals	VDE	Certificate Number: 40048151
c FU °us	UL Approvals	UL	UL File Number: E96454
(10)	CCC Approvals	ccc	CCC Certificate Number: pending

Product standards

Product standards that are referenced

Organization	Design	Standard	Description
<u>IEC</u>	Designed according to	IEC 60320-1	Appliance couplers for household and similar general purposes
(UL)	Designed according to	UL 60320-1	Standard for Attachment Plugs and Receptacles
GB Group	Designed according to	CSA C22.2 no. 60320-1	General Use Receptacles, Attachment Plugs, and Similar Wiring Devices

Application standards

Application standards where the product can be used

Organization	Design	Standard	Description
<u>IEC</u>	Designed for applications acc.	IEC/UL 60950	IEC 60950-1 includes the basic requirements for the safety of information technology equipment. $ \\$

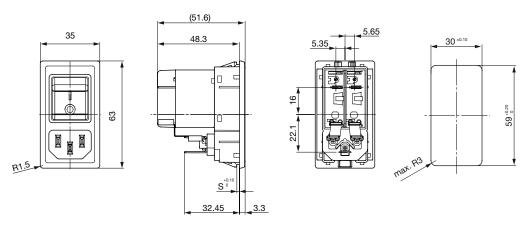
Compliances

The product complies with following Guide Lines

Identification	Details	Initiator	Description
C€	CE declaration of conformity	SCHURTER AG	The CE marking declares that the product complies with the applicable requirements laid down in the harmonisation of Community legislation on its affixing in accordance with EU Regulation 765/2008.
ROHS	RoHS	SCHURTER AG	Directive RoHS 2011/65/EU, Amendment (EU) 2015/836
5	China RoHS	SCHURTER AG	The law SJ / T 11363-2006 (China RoHS) has been in force since 1 March 2007. It is similar to the EU directive RoHS.
REACH	REACH	SCHURTER AG	On 1 June 2007, Regulation (EC) No 1907/2006 on the Registration, Evaluation, Authorization and Restriction of Chemicals 1 (abbreviated as "REACH") entered into force.
V -Lock		SCHURTER AG	V-Lock system are based on a matching plug-dose combination. The connector is equipped with a notch intended for use with the latching cordset. The cord latching system prevents against accidental removal of the cordset.

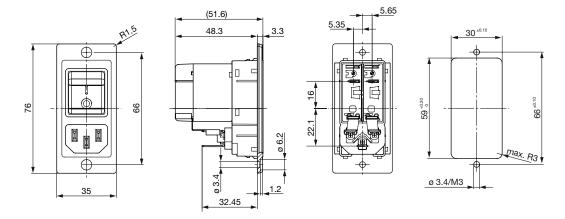
Dimensions [mm]

Snap-in mounting for front mount IP40

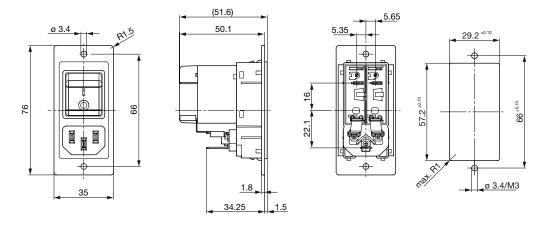


S = Panel thickness

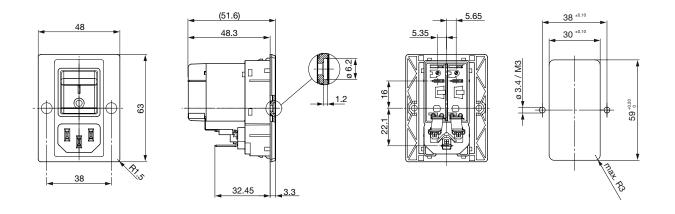
Screw-on mounting version A for front mount IP40



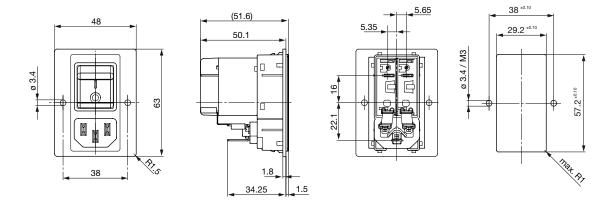
Screw-on mounting Version A for rear mount IP40



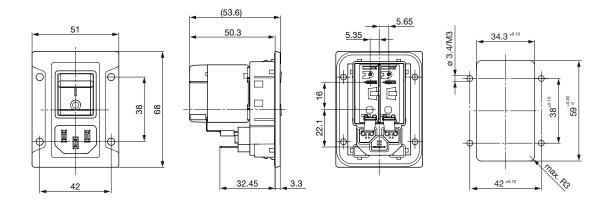
Screw-on mounting Version B for front mount IP40



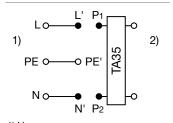
Screw-on mounting version B for rear mount IP40



Screw-on mounting for front mount IP67



Diagrams



1) Line 2) Load

Effect of ambient temperature

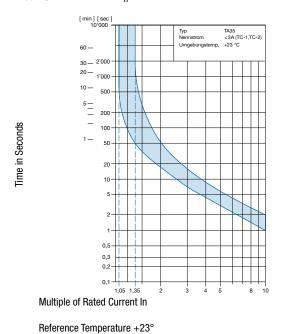
The units are calibrated for an ambient temperature of $+23^{\circ}$ C. To determine the rated current for a lower or higher ambient temperature, use a correction factor (typical value) from the table below:

Ambient Temperature [°C]	Correction factor
-30	0.76
-20	0.81
0	0.90
+23	1.00
+40	1.03
+50	1.04
+60	1.06

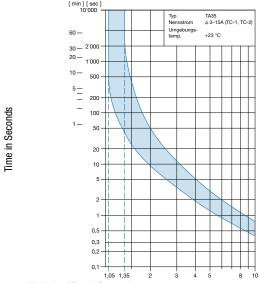
Example: Rated current = 5 A, Environmental temperature = $50 \, ^{\circ}\text{C}$ --> Correction factor = 1.04, Resulting current = $5.2 \, \text{A}$ --> Fount to next higher rated current: $6 \, \text{A}$

Time-Current-Curves

Tripping Characteristics $I_n < 3 A$

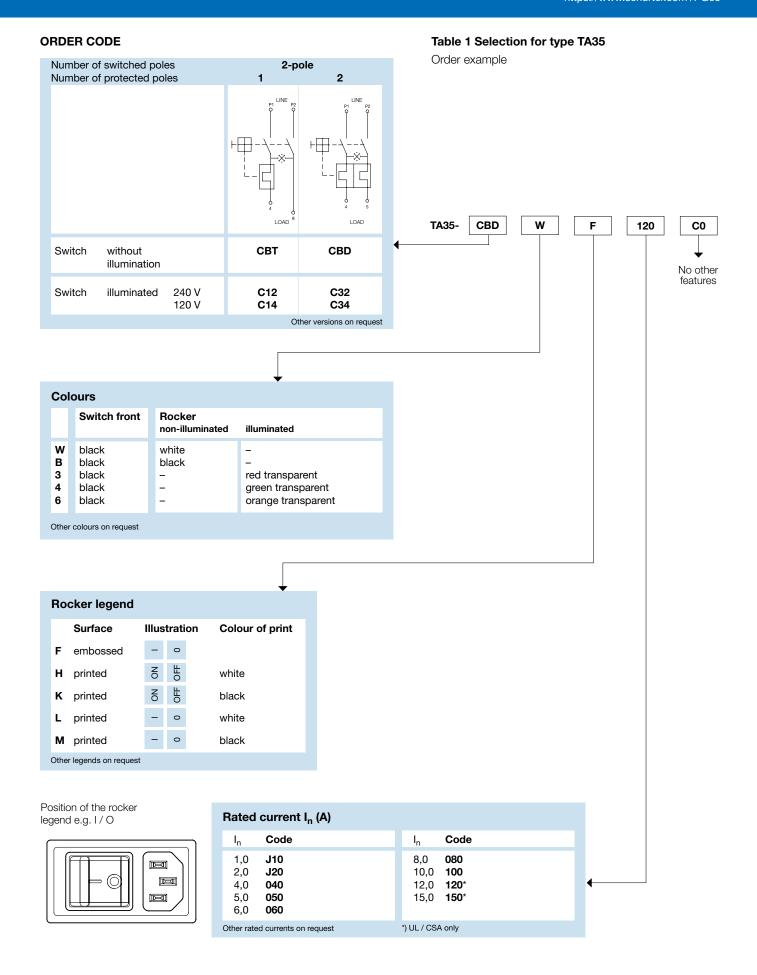


Tripping Characteristics In $\geq 3 \dots \leq 15 \text{ A}$

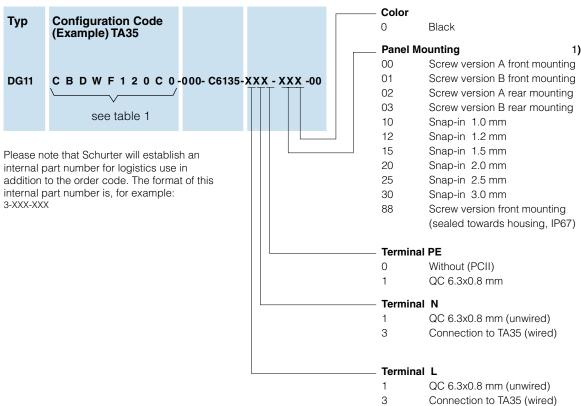


Multiple of Rated Current In

Reference Temperature +23°



Configuration Code







All Variants

Config. Code	Order Number	
DG11-C126F100C0-000-C6135-331-200-00	3-107-924	
DG11-CBDWM100C0-000-C6135-331-880-00	3-108-454	
DG11-CBDBL100C0-000-C6135-331-010-00	3-108-463	
DG11-CBDWM100C0-000-C6135-331-150-00	3-109-713	
DG11-CBDWM100C0-000-C6135-331-010-00	3-109-714	
DG11-CBDWM100C0-000-C6135-331-020-00	3-109-715	
DG11-CBDWM150C0-000-C6135-331-150-00	3-109-716	
DG11-CBDWM150C0-000-C6135-331-010-00	3-109-717	
DG11-CBDWM150C0-000-C6135-331-020-00	3-109-718	
DG11-CBDWM150C0-000-C6135-331-880-00	3-109-719	

Most Popular.

Availability for all products can be searched real-time:https://www.schurter.com/en/Stock-Check/Stock-Check-SCHURTER

More information in the HTML data sheet on the variant table

Packaging unit 10 Pcs