Features

Regulated

Converters

- SIP8 package
- **Continuous short circuit protection**

4:1 wide input voltage range

- No minimum load required
- 3kVDC/1min basic isolation

RECO DC/DC Converter

RSOK-Z

1 Watt SIP8 Single Output











UL62368-1 certified C22.2 No. 62368-1-19 certified IEC/EN62368-1 certified **CB** Report

Description

The RSOK-Z series is a cutting-edge DC/DC converter series with a wide 4:1 input voltage range of 9-36 VDC. This converter features ON/OFF control for added convenience and precision. The RSOK-Z boasts high accuracy and tight line and load regulation, ensuring reliable performance even under challenging conditions. The device also includes continuous short circuit protection and undervoltage lockout (UVLO) for added safety and security. This product is certified to meet the rigorous safety requirements of IEC/EN/UL 62368-1, making it suitable for use in a variety of industrial applications. With a maximum output power of 1W and the ability to operate at 0% minimum load, the RSOK-Z is both versatile and efficient. Finally, the RSOK-Z offers basic grade isolation of 3kVDC/1min and an operating range of -40°C to 90°C without derating, making it ideal for use in demanding industrial environments.

Selection Guide						
Part Number	Input Voltage Range [VDC]	Output Voltage [VDC]	Output Current [mA]	Efficiency typ. ⁽¹⁾ [%]	max. Capacitive Load ⁽²⁾ [μF]	
RSOK-2405SZ/H3	9-36	5	200	75	1500	

Notes:

Note1: Efficiency is tested at minimum input and full load at +25°C ambient Note2: Max Cap Load is tested at nominal input and full resistive load

Model Numbering

RSOK-2405 SZ/H3

Output Voltage 3kVDC Isolation

Specifications (measured @ t_{amb}= 25°C, nom. V_{IN}, full load and after warm-up unless otherwise stated)

BASIC CHARACTERISTICS						
Parameter	Condition	Min.	Тур.	Max.		
Internal Input Filter				capacitors		
Input Voltage Range	nom. V _{IN} = 24VDC	9VDC		36VDC		
Lindar Valtaga Lagiyayt (LIVLO)	DC-DC ON	8.1VDC		8.7VDC		
Under Voltage Lockout (UVLO)	DC-DC OFF	6VDC		6.66VDC		
Input Current			160mA			
Quiescent Current			3mA	10mA		
Minimum Load		0%				
ON/OFF CTBL	DC-DC ON		Open or	V _{CTRL} >1.5VDC		
OIWOFF GIRL	DC-DC OFF		Short to -V	n or <1.5VDC		
Input Current of CTRL Pin	DC-DC ON			1mA		
Standby Current	DC-DC OFF		3mA	6mA		
Internal Operating Frequency		100kHz		800kHz		
Output Ripple and Noise (3)	20MHz BW			80mVp-p		

Notes:

Note3: Measurements are made with a 0.1µF MLCC across output (low ESR)

continued on next page

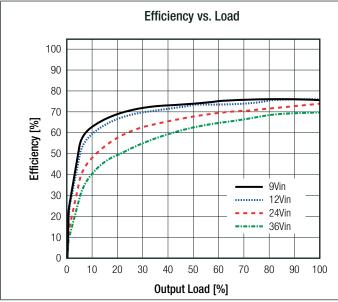
REV.: 0/2023 ECO-1 www.recom-power.com

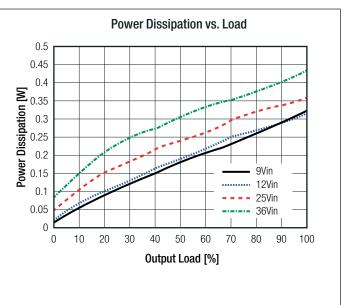


RSOK-Z

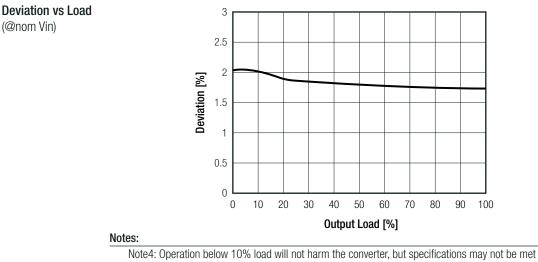
Series

$\label{eq:specifications} \textbf{Specifications} \text{ (measured @ t_{amb}= 25°C, nom. V_{IN}, full load and after warm-up unless otherwise stated)}$





REGULATIONS											
Parameter					Co	nditio	n				Value
Output Accuracy											±2.0% typ.
Line Regulation		low line to high line, full load					load		±0.5% max.		
Load Regulation (4)		10% to 100% load			1.0% max.						
Deviation vs Load (@nom Vin)	2.5										



PROTECTIONS					
Parameter	Туре	9	Value		
Short Circuit Protection (SCP)			continuous, auto recovery		
Short Circuit Input Current	nom. V _{IN} =	24VDC	120mA max.		
Isolation Voltage (5)	1 minute	I/P to O/P	3kVDC		
Isolation voltage **	i illillute		1.5kVAC/50Hz		
Isolation Resistance	I/P to O/P, V _{ISO}	= 500VDC	1GΩ min.		
Isolation Capacitance	I/P to O/P, 100	OkHz/0.1V	50pF max.		
Insulation Grade	according to	62368-1	basic		

Notes:

Note5: For repeat Hi-Pot testing, reduce the time and/or the test voltage

Note6: Refer to local safety regulations if input over-current protection is also required. Recommended fuse: slow blow type



RSOK-Z

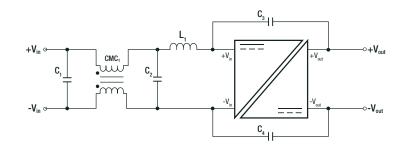
Series

Specifications (measured @ t_{amb}= 25°C, nom. V_{IN}, full load and after warm-up unless otherwise stated)

ENVIRONMENTAL Parameter	Co	ondition	Value
Operating Temperature Range	with derating	refer to "Derating Graph"	-40°C to +105°C
Maximum Case Temperature		<i>"</i>	+115°C
Temperature Coefficient			±0.02%/K
Thermal Impedance	natural co	nvection 0.1m/s	49.17K/W
Operating Altitude			5000m
Operating Humidity	non-	condensing	95% RH max.
Pollution Degree			PD2
MTBF	according to MIL LIDDI/ (t _{AMB} = +25°C	2725 x 10 ³ hours
IVITOF	according to MIL-HDBK-217F, G.B. $t_{\text{AMB}} = +85^{\circ}\text{C}$		867 x 10 ³ hours
Output Load [%]	90 80 70 60 50 40 30 24Vin 24Vin 10		
	-40 -30 -20 -10 0 10	20 30 40 50 60 70 80 90 1	100 110
		ent Temperature [°C]	

SAFETY AND CERTIFICATIONS						
Certificate Type (Safety)	Report / File Number	Standard				
Audio/Video, information and communication technology equipment -	E491408-A6025-UL	UL62368-1, 3nd Edition, 2019				
Part1: Safety requirements 3rd Edition	L491400-A002J-UL	CAN/CSA-C22.2 No. 62368-1-19 3rd Edition				
Audio/Video, information and communication technology equipment -	085-220180801-000	IEC62368-1:2018 3rd Edition				
Part1: Safety requirements 3rd Edition (CB Scheme)	000-220100001-000	EN IEC 62368-1:2020+A11:2020				
RoHS2		RoHS 2011/65/EU + AM2015/863				
EMC Compliance	Condition	Standard / Criterion				
Electromagnetic Compatibility of Multimedia Equipment - Emission Requirements	with external filter	EN55032, Class B				

EMC Filtering Suggestions according to EN55032



Component List Class B

C1/C2	CMC1	C3/C4	L1
10μF	51µF	3kV	22μH, <u>RLS-226</u>

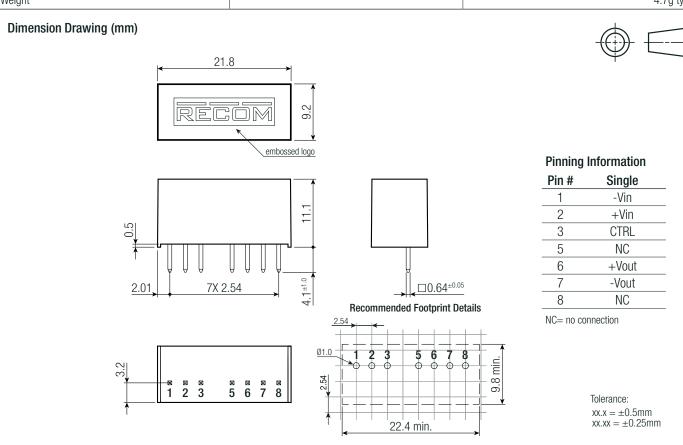


RSOK-Z

Series

$\begin{tabular}{ll} Specifications (measured @$t_{amb}=25^{\circ}C$, nom. V_{IN}, full load and after warm-up unless otherwise stated) \end{tabular}$

DIMENSION AND PHYSICAL CHARACTERISTICS				
Parameter	Туре	Value		
	case	black plastic, (UL94 V-0)		
Material	potting	PU, (UL94 V-0)		
	PCB	FR4, (UL94 V-0)		
Dimension (LxWxH)		21.8 x 9.2 x 11.1mm		
Weight		4.7g typ.		



PACKAGING INFORMATION					
Parameter	Туре	Value			
Packaging Dimension (LxWxH)	tube	520.0 x 11.5 x 19.0mm			
Packaging Quantity	tube	22pcs			
Storage Temperature Range		-50°C to +125°C			
Storage Humidity	non-condensing	95% RH max.			

The product information and specifications may be subject to changes even without prior written notice. The product has been designed for various applications; its suitability lies in the responsibility of each customer. The products are not authorized for use in safety-critical applications without RECOM's explicit written consent. A safety-critical application is an application where a failure may reasonably be expected to endanger or cause loss of life, inflict bodily harm or damage property. The applicant shall indemnify and hold harmless RECOM, its affiliated companies and its representatives against any damage claims in connection with the unauthorized use of RECOM products in such safety-critical applications.