

# 1A, 40V - 200V Schottky Barrier Surface Mount Rectifier

#### **FEATURES**

- AEC-Q101 qualified
- Low power loss, high efficiency
- Ideal for automated placement
- High surge current capability
- Moisture sensitivity level: level 1, per J-STD-020
- RoHS Compliant
- Halogen-free according to IEC 61249-2-21

#### **APPLICATIONS**

- Switching mode power supply (SMPS)
- Adapters
- Monitor
- DC/DC converters
- TV

#### **MECHANICAL DATA**

- Case: SOD-123W
- Molding compound meets UL 94V-0 flammability rating
- Terminal: Matte tin plated leads, solderable per J-STD-002
- Meet JESD 201 class 2 whisker test
- Polarity: Indicated by cathode band
- Weight: 0.016g (approximately)

KEY PARAMETERS			
PARAMETER	VALUE	UNIT	
I <sub>F</sub>	1	Α	
$V_{RRM}$	40 - 200	V	
I <sub>FSM</sub>	30	Α	
T <sub>J MAX</sub>	175	°C	
Package	SOD-123W		
Configuration	Single die		









**SOD-123W** 



ABSOLUTE MAXIMUM RATINGS (T <sub>A</sub> = 25°C unless otherwise noted)							
PARAMETER	SYMBOL	SS1H 4LWH	SS1H 6LWH	SS1H 10LWH	SS1H 15LWH	SS1H 20LWH	UNIT
Marking code on the device		1H4LW	1H6LW	1H10LW	1H15LW	1H20LW	
Repetitive peak reverse voltage	$V_{RRM}$	40	60	100	150	200	V
Reverse voltage, total rms value	V <sub>R(RMS)</sub>	28	42	70	105	140	V
Forward current	I <sub>F</sub>			1			Α
Peak forward surge current, 8.3ms single half sine-wave superimposed on rated load	I <sub>FSM</sub>	30			А		
Junction temperature	$T_J$	- 55 to +175			°C		
Storage temperature	T <sub>STG</sub>	- 55 to +175			°C		

1

Taiwan Semiconductor

THERMAL PERFORMANCE				
PARAMETER	SYMBOL	TYP	UNIT	
Junction-to-lead thermal resistance	R <sub>OJL</sub>	25	°C/W	
Junction-to-ambient thermal resistance	R <sub>OJA</sub>	80	°C/W	

ELECTRICAL SPECIFICATIONS (T <sub>A</sub> = 25°C unless otherwise noted)						
PARAMETER		CONDITIONS	SYMBOL	TYP	MAX	UNIT
	SS1H4LWH			-	0.65	V
Forward voltage <sup>(1)</sup>	SS1H6LWH				0.70	V
	SS1H10LWH		$V_{F}$	-	0.80	V
	SS1H15LWH SS1H20LWH			ı	0.85	V
Reverse current @ rated V <sub>R</sub> <sup>(2)</sup>		$T_J = 25$ °C		-	0.5	μA
Reverse current @ rated $V_R^{(2)}$	SS1H4LWH SS1H6LWH	11 120 0		-	0.3	mA
	SS1H10LWH SS1H15LWH		I <sub>R</sub>	-	0.2	mA
	SS1H20LWH			-	0.1	mA

### Notes:

- 1. Pulse test with PW = 0.3ms
- 2. Pulse test with PW = 30ms

ORDERING INFORMATION			
ORDERING CODE <sup>(1)</sup>	PACKAGE	PACKING	
SS1HxLWH	SOD-123W	10,000 / Tape & Reel	

#### Notes:

1. "x" defines voltage from 40V(SS1H4LWH) to 200V(SS1H20LWH)



### **CHARACTERISTICS CURVES**

 $(T_A = 25^{\circ}C \text{ unless otherwise noted})$ 

Fig.1 Forward Current Derating Curve

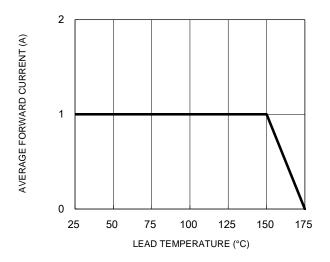


Fig.3 Typical Reverse Characteristics

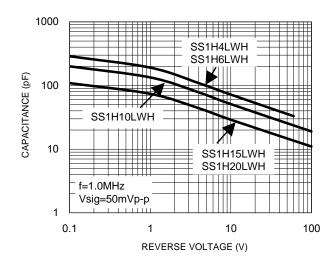
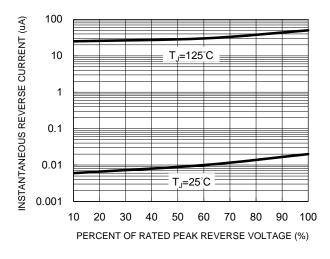


Fig.2 Typical Junction Capacitance

Fig.4 Typical Forward Characteristics



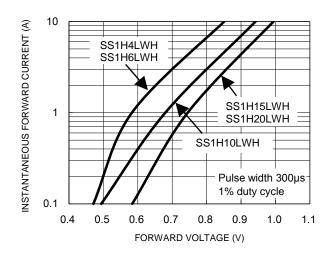
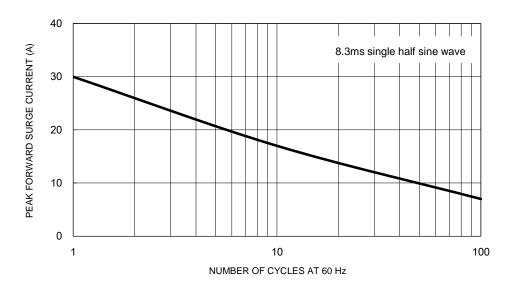
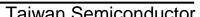


Fig.5 Maximum Non-Repetitive Forward Surge Current

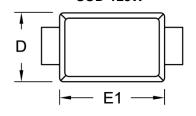


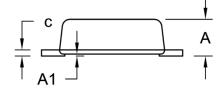


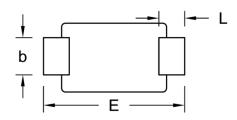


# **PACKAGE OUTLINE DIMENSIONS**

**SOD-123W** 

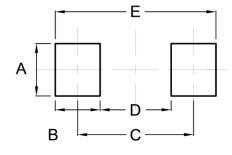






DIM. Unit (ı		(mm)	Unit (inch)		
DIIVI.	Min.	Max.	Min.	Max.	
Α	0.90	1.02	0.035	0.040	
A1	0.00	0.10	0.000	0.004	
b	0.90	1.05	0.035	0.041	
С	0.10	0.22	0.004	0.009	
D	1.70	1.90	0.067	0.075	
E	3.60	3.80	0.142	0.150	
E1	2.60	2.90	0.102	0.114	
L	0.50	0.85	0.020	0.033	

### **SUGGESTED PAD LAYOUT**



Symbol	Unit (mm)	Unit (inch)
Α	1.40	0.055
В	1.20	0.047
С	3.10	0.122
D	1.90	0.075
E	4.30	0.169

### **MARKING DIAGRAM**



P/N = Marking Code ΥW = Date Code F = Factory Code



Taiwan Semiconductor

## **Notice**

Specifications of the products displayed herein are subject to change without notice. TSC or anyone on its behalf assumes no responsibility or liability for any errors or inaccuracies.

Purchasers are solely responsible for the choice, selection, and use of TSC products and TSC assumes no liability for application assistance or the design of Purchasers' products.

Information contained herein is intended to provide a product description only. No license, express or implied, to any intellectual property rights is granted by this document. Except as provided in TSC's terms and conditions of sale for such products, TSC assumes no liability whatsoever, and disclaims any express or implied warranty, relating to sale and/or use of TSC products including liability or warranties relating to fitness for a particular purpose, merchantability, or infringement of any patent, copyright, or other intellectual property right.

The products shown herein are not designed for use in medical, life-saving, or life-sustaining applications. Customers using or selling these products for use in such applications do so at their own risk and agree to fully indemnify TSC for any damages resulting from such improper use or sale.